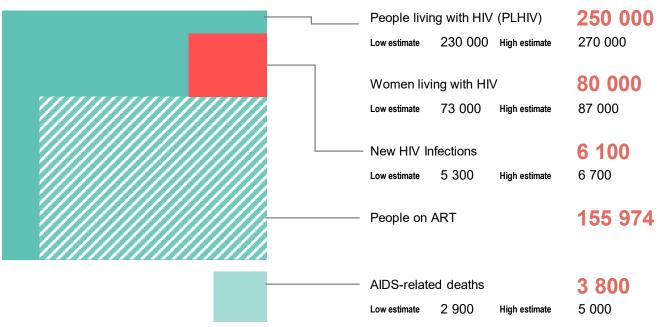
### **VIET NAM**



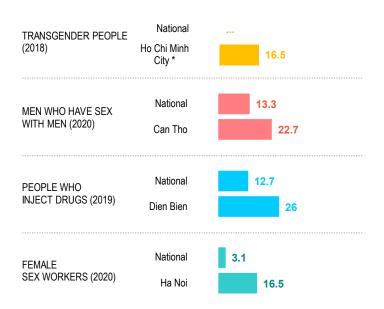


Source: Global AIDS Monitoring 2021 and UNAIDS 2021HIV Estimates

## **New HIV infections trend**

# 16000 14000 12000 10000 8000 4000 2000 2010 57% decline

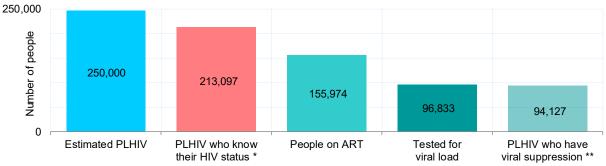
# HIV prevalence (%)



Source: Serological surveys and Global AIDS Monitoring Reporting, (\*) Vi, Vu Thi Tuong, et al (2020)

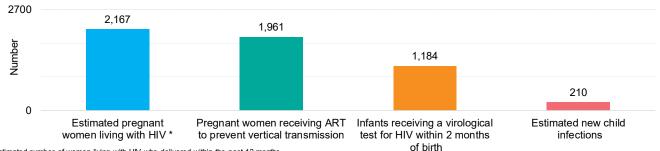
# Treatment cascade, 2020

Source: UNAIDS 2021 HIV Estimates



<sup>\*</sup> Possible 10% duplication in the reported PLHIV who know their HIV status data; \*\*Number of people on ART who received a viral load test in the past year and have viral load of <1000 copies/ml

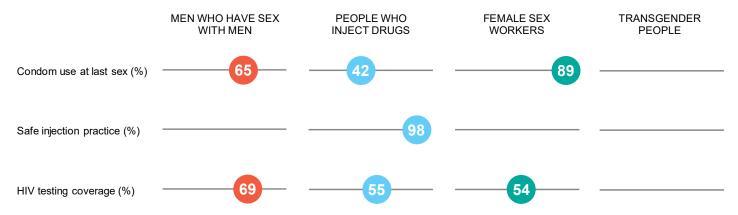
# PMTCT cascade, 2020



\* Estimated number of women living with HIV who delivered within the past 12 months

Source: Global AIDS Monitoring 2021 and UNAIDS 2021 HIV Estimates

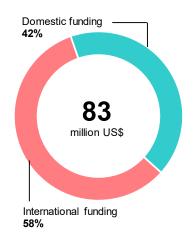
## Behaviour and response



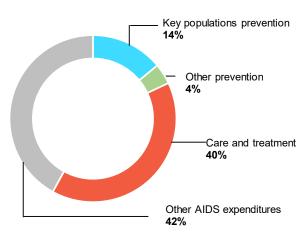
Source: Global AIDS Response Progress Reporting and Global AIDS Monitoring Reporting

# AIDS financing, 2017

#### AIDS spending by financing source



#### AIDS spending by service category



Source: Global AIDS Monitoring Reporting

# Stigma index, 2014

Percent of PLHIV respondents who avoided going to a local clinic when needed because of HIV status

11%

#### **Punitive laws**

Criminalization of TG people

Criminalization of sex work

Criminalization of same sex sexual acts

Law allows for possession of a certain limited amount of drugs for personal use Parental consent for adolescents to access HIV testing

nt for Laws or policies restricting the entry, stay and residence of people living with HIV













\* For adolescents <16 yr