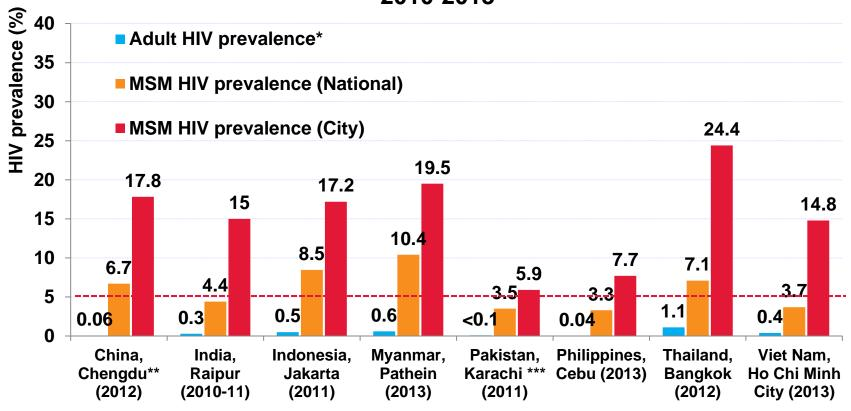
Panel 1: Turning the MSM epidemic around

UNAIDS, Asia and the Pacific



MSM in cities: At least 2 times higher than national MSM HIV prevalence in most countries

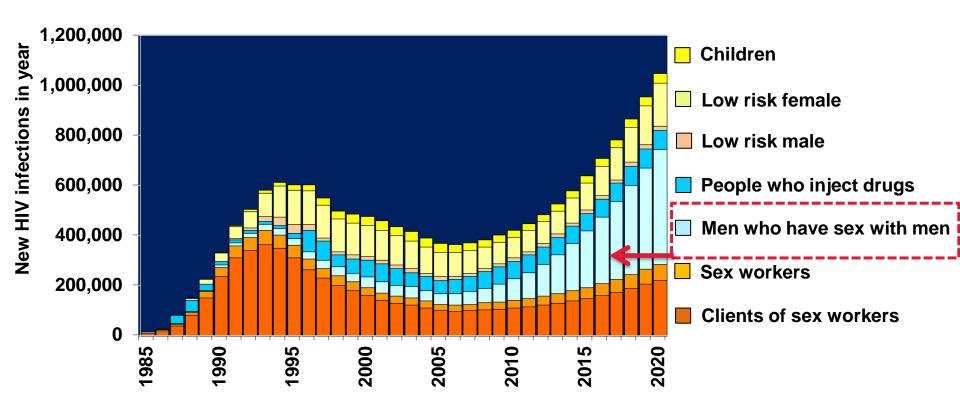
HIV prevalence among adults (15-49) and men who have sex with men, 2010-2013



^{*} Latest estimates for 2013; **2013 data; *** Male sex workers



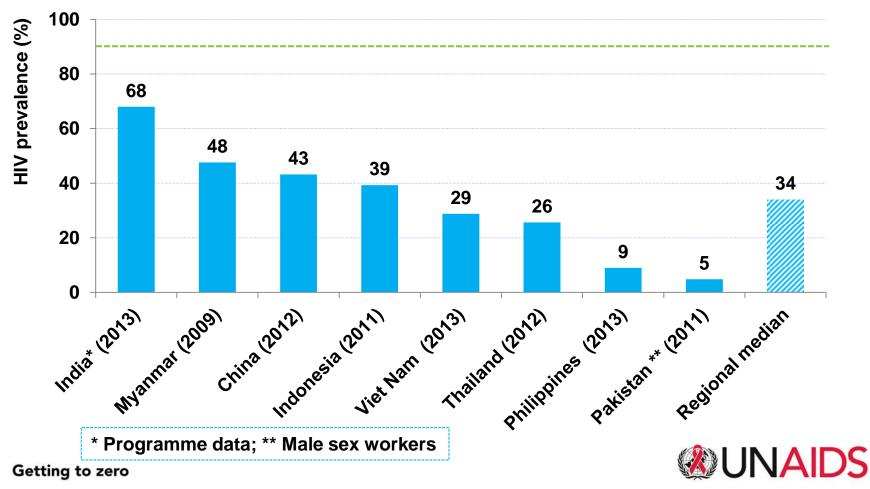
Modelling for the Commission on AIDS in Asia forecast an expanding HIV epidemic among MSM





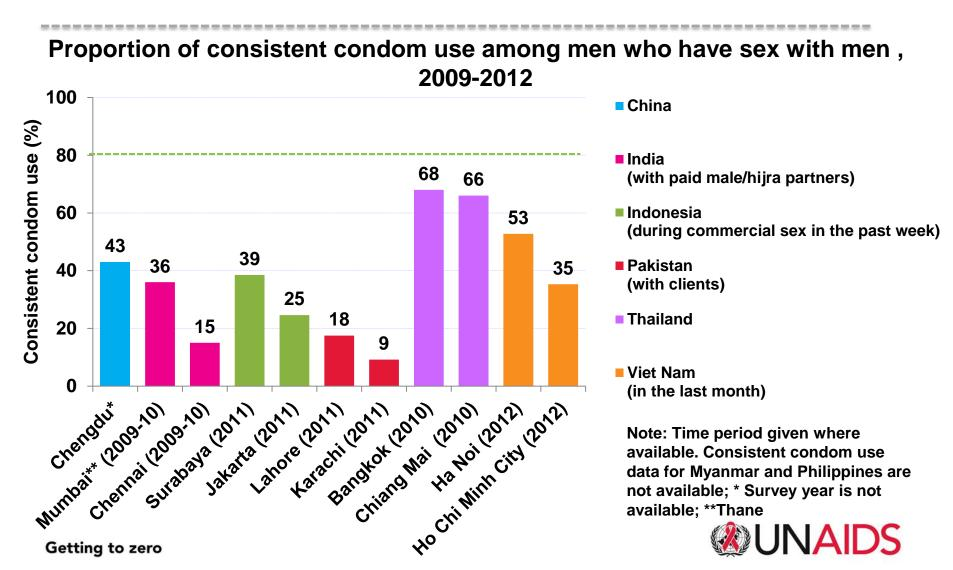
How to ensure "no one left behind" if 2 in 3 MSM do not even know their HIV status

HIV testing coverage among men who have sex with men, 2009-2013



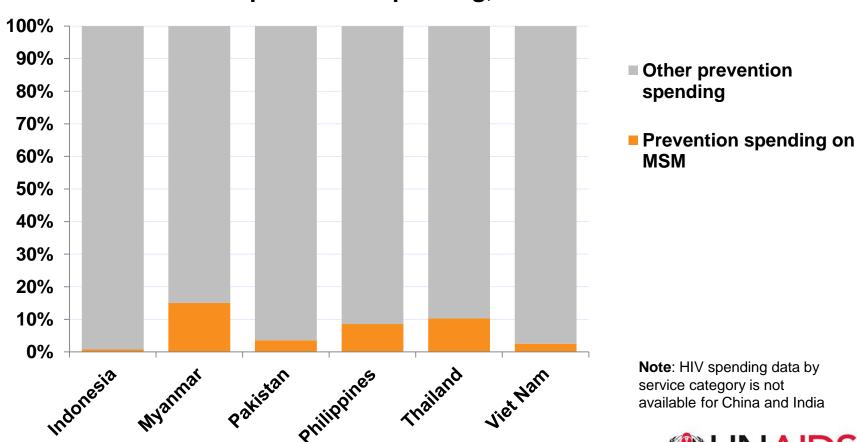
Source: Prepared by www.aidsdatahub.org based on www.aidsinfoonline.org

Consistent condom use is still very low: majority are not using condom consistently



Mismatch in investment

Prevention spending on men who have sex with men out of total prevention spending, 2010-2012



Getting to zero

WUNAIDS

Source: Prepared by www.aidsdatahub.org based on www.aidsinfoonline.org

A simple equation: HIV prevention spending for MSM in the region = Not enough!

- Estimated total AIDS spending, 2012 = US\$ 2.2 billion
- Estimated MSM prevention spending, 2012* = US\$ 39 million (2%)
- High-risk reachable MSM population ** = 1.5 to 2.9 million
- Current spending per MSM = US\$ 13 to 25 per MSM per year,
 which is only 14-28% of average prevention spending for MSM
 (i.e. US\$ 88 100 per MSM per year***)

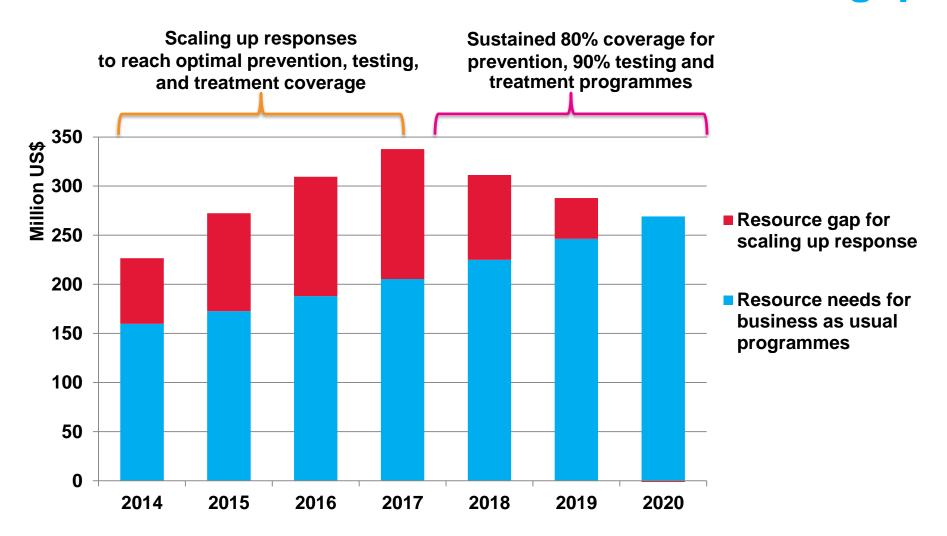
Left behind: unreached MSM

^{* 15} countries reported in GARPR 2013 to give a total of US\$ 13 million spent, based on data between 2009 and 2012. India and China did not report prevention breakdown, but total spending was estimated as US\$39 million on MSM prevention based on UNAIDS estimates for India and China.

^{**} Based on latest available data 2009-2013 from national key population size estimation reports and from in-country partners;

^{***} Based on regional median of country-reported prevention spending among MSM and Commission on AIDS in Asia 2008

Estimated resource needs and resource gap



^{*} Estimates from Draft Regional MSM Investment Case prepared by UNAIDS RST-Data Hub, using 2012 expenditure data, country reported population size estimates, survey of unit costs, and adjusted AEM model from Commission on AIDS in Asia 2008

THANK YOU

www.aidsdatahub.org

