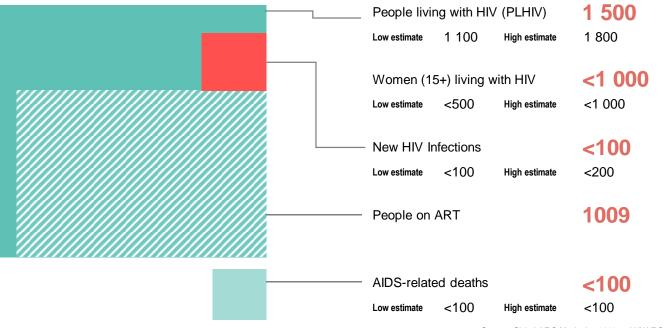
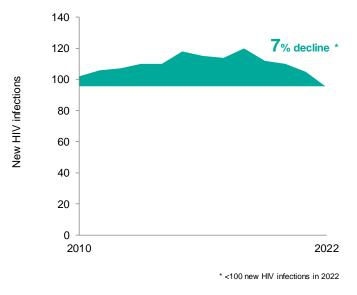
SNAPSHOT 2023

TIMOR-LESTE



Source: Global AIDS Monitoring 2023 and UNAIDS 2023 HIV Estimates

New HIV infections trend

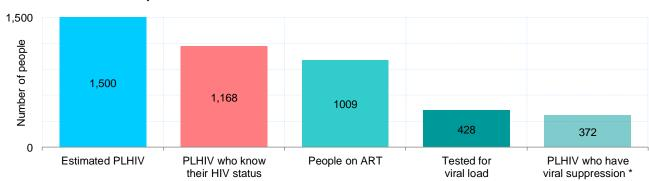


Source: UNAIDS 2023 HIV Estimates

HIV prevalence (%)

TRANSGENDER PEOPLE (2018-2019) *	National Dili	
MEN WHO HAVE SEX	National	1.4
WITH MEN (2018-2019) *	Dili	1.5
PEOPLE WHO INJECT DRUGS	National City	•••
FEMALE	National	1.2
SEX WORKERS (2018-2019)	Dili	1

* HIV prevalence among a mixed-survey sample of MSM and TG Source: Serological surveys and Global AIDS Monitoring Reporting

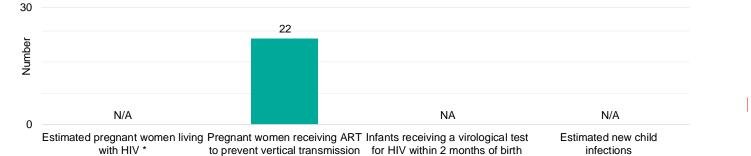


Treatment cascade, 2022

 * Number of people on ART who received a viral load test in the past year and have viral load of <1000 copies/ml

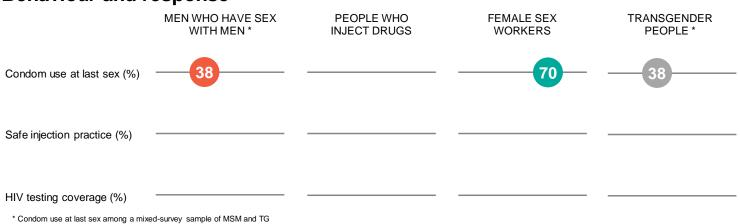
Source: Global AIDS Monitoring 2023 and UNAIDS 2023 HIV Estimates

PMTCT cascade, 2022

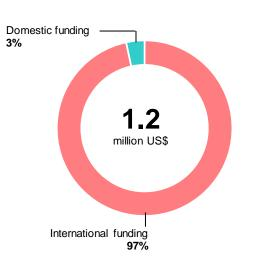


* Estimated number of women living with HIV who delivered within the past 12 months

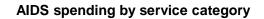
Behaviour and response



AIDS financing, 2022

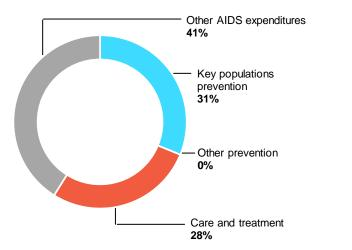


AIDS spending by financing source



Source: Global AIDS Monitoring 2023 and UNAIDS 2023 HIV Estimates

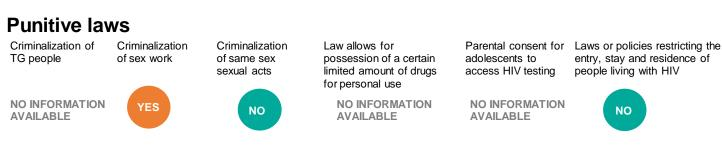
Source: Global AIDS Monitoring Reporting



Source: UNAIDS HIV Financial Dashboard and Global AIDS Monitoring Reporting

Stigma index

Percent of PLHIV respondents who avoided going to a local clinic when needed because of HIV status



n/a