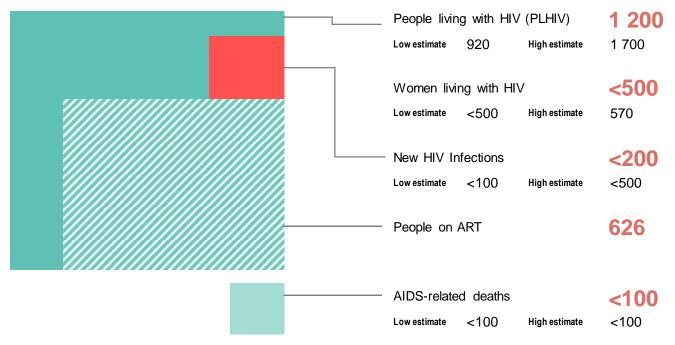
TIMOR-LESTE



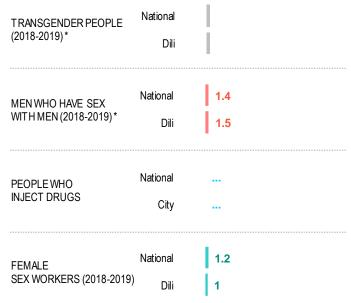
Source: Global AIDS Monitoring 2021 and UNAIDS 2021 HIV Estimates

New HIV infections trend

160 76% increase 140 120 100 80 40 20 2010 2020

Source: UNAIDS 2021 HIV Estimates

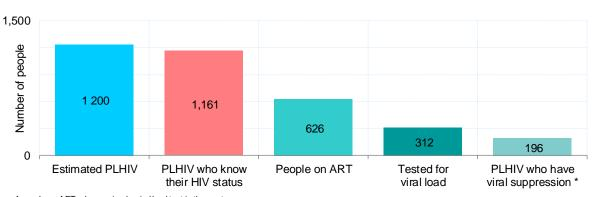
HIV prevalence (%)



 $^{^{\}star}$ HIV prevalence among a mixed-survey sample of MSM and TG

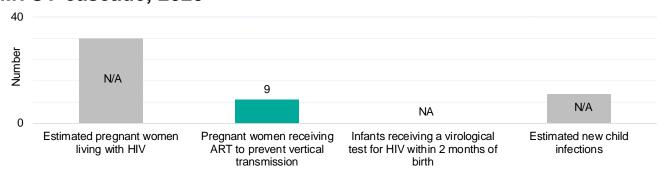
Source: Serological surveys and Global AIDS Monitoring Reporting

Treatment cascade, 2020



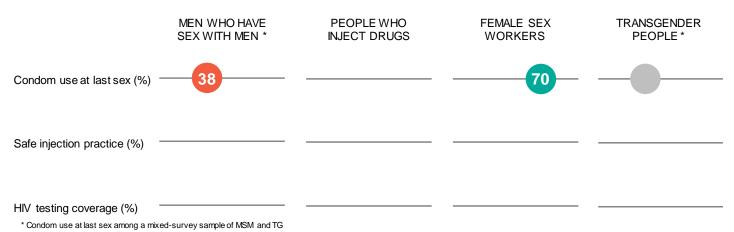
 $^{^{\}star}$ Number of people on ART who received a viral load test in the past year and have viral load of <1000 copies/ml

PMTCT cascade, 2020



Source: Global AIDS Monitoring 2021 and UNAIDS 2021 HIV Estimates

Behaviour and response



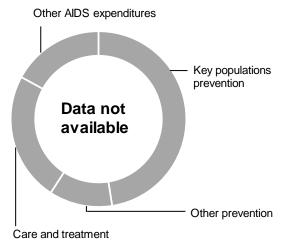
Source: Global AIDS Response Progress Reporting and Global AIDS Monitoring Reporting

AIDS financing

AIDS spending by financing source



AIDS spending by service category



Source: UNAIDS HIV Financial Dashboard

Stigma index

Percent of PLHIV respondents who avoided going to a local clinic when needed because of HIV status



Punitive laws

Criminalization of TG people

Criminalization of sex work

Criminalization of same sex sexual acts

Law allows for possession of a certain limited amount of drugs for personal use

NO INFORMATION AVAILABLE

Parental consent for adolescents to access HIV testing Laws or policies restricting the entry, stay and residence of people living with HIV

NO INFORMATION AVAILABLE NO INFORMATION AVAILABLE



NO INFORMATION AVAILABLE

