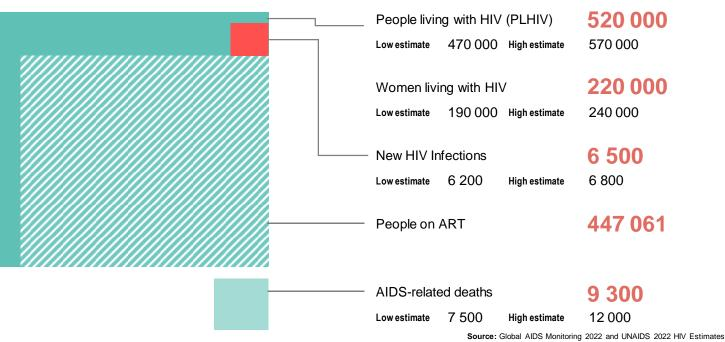
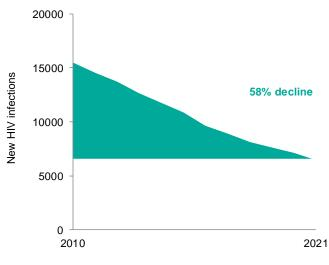
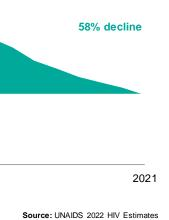
#### **SNAPSHOT 2022**

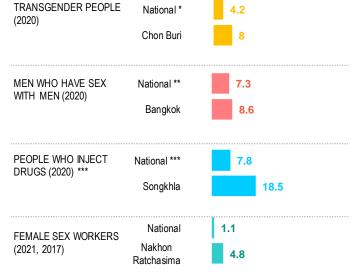
## THAILAND



## New HIV infections trend



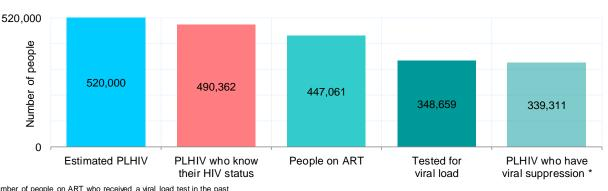




HIV prevalence (%)

\*4 sites -Bangkok, Chiang Mai, Chonburi, and Phuket; \*\*3 sites -Bangkok, Chiang Mai, and Phuket; \*\*\* Male and female PWID in 3 sites - Bangkok, Chiang Mai, Songkhla Phuket;

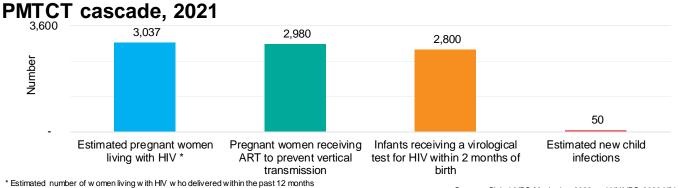
Source: Serological surveys and Global AIDS Monitoring Reporting



### Treatment cascade, 2021

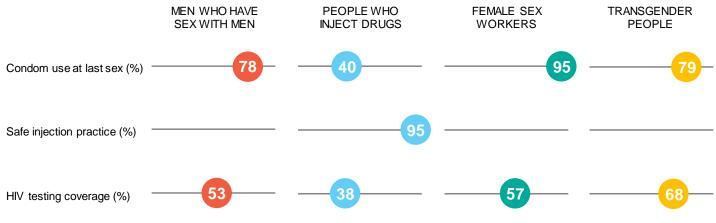
\* Number of people on ART who received a viral load test in the past year and have viral load of <1000 copies/ml

Source: Global AIDS Monitoring 2022 and UNAIDS 2022 HIV Estimates



 $\textbf{Source:} \ensuremath{\mathsf{Global}}\xspace \mathsf{AIDS}\xspace$  Monitoring 2022 and UNAIDS 2022 HIV Estimates

# Behaviour and response



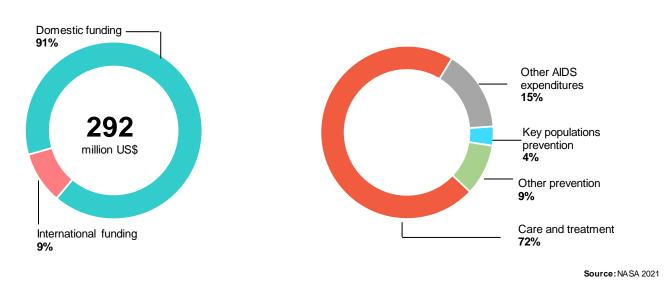
Source: Global AIDS Response Progress Reporting and Global AIDS Monitoring Reporting

n/a

# AIDS financing, 2021

AIDS spending by financing source

### AIDS spending by service category



# Stigma index

Percent of PLHIV respondents who avoided going to a local clinic when needed because of HIV status

