UNAIDS DATA 2023 68

SRI LANKA

COUNTRY DATA

	2010	2015	2022
New HIV infections			
New HIV infections (all ages)	<500	<500	<200
	[<500- <500]	[<500-<500]	[<200- <200]
New HIV infections (0–14)			
	[]	[]	[]
New HIV infections (15-24)	<100	<100	<100
	[<100-<100]	[<100-<100]	[<100- <100]
New HIV infections (women, 15+)	<100	<100	<100
	[<100- <200]	[<100- <100]	[<100- <100]
New HIV infections (men, 15+)	<500	<500	<100
	[<200- <500]	[<200- <500]	[<100- <200]
HIV incidence as new infections per 1000 uninfected population	0.02 [0.01–0.02]	0.01 [0.01–0.01]	<0.01 [<0.01-<0.01]
AIDS-related deaths			
AIDS-related deaths (all ages)	<500	<500	<100
	[<500- <500]	[<500-<500]	[<100-<100]
AIDS-related deaths (0–14)			
	[]	[–]	[–]
AIDS-related deaths (women, 15+)	<100	<100	<100
	[<100- <100]	[<100- <100]	[<100- <100]
AIDS-related deaths (men, 15+)	<200	<200	<100
	[<200- <500]	[<200- <200]	[<100- <100]
People living with HIV			
People living with HIV (all ages)	4200	4100	4100
	[3700–4800]	[3700–4700]	[3700–4700]
People living with HIV (0-14)			
	[]	[–]	[–]
People living with HIV (women, 15+)	1200	1200	1200
	[1100–1400]	[1100–1400]	[1000–1300]
People living with HIV (men, 15+)	2900	2800	2900
	[2500–3300]	[2500–3200]	[2500–3300]
HIV prevalence (15–49)	<0.1 [<0.1–<0.1]	<0.1 [<0.1–<0.1]	<0.1 [<0.1–<0.1]

LAWS AND POLICIES	
Laws criminalizing HIV non-disclosure, exposure or transmission	
Criminalization of sex work among consenting adults	Any criminalization or punitive regulation of sex work
Criminalization of same-sex sexual acts in private	Yes, imprisonment (up to 14 years)
Criminalization of possession of small amounts of drugs	Yes
Criminalization of transgender people	
Laws or policies restricting the entry, stay and residence of people living with HIV	No restrictions
Parental consent for adolescents to access HIV testing	No
Spousal consent for married women to access sexual and reproductive health services	No
Mandatory HIV testing for marriage, work or	N

STIGMA AND DISCRIMINATION

Percentage of women and men aged 15–49 years who report discriminatory attitudes towards people living with HIV

Percentage of people living with HIV who report experienced stigma and discrimination in the general community in the last 12 months

Percentage of people living with HIV who report experiences of HIV-related discrimination in health-care settings in the last 12 months

GENDER INEQUALITY AND VIOLENCE

Proportion of ever-married or partnered women aged 15–49 years who experienced physical or sexual violence from a male intimate partner in the past 12 months

Percentage of women and men aged 15 to 49 years who agree that a husband is justified in hitting or beating his wife for specific reasons (Refers to women only)

2019 34.37

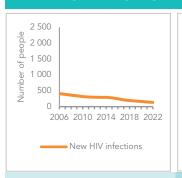
EXPENDITURES

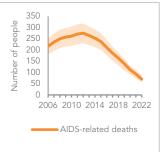
residence permits or for certain groups

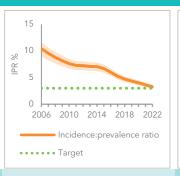
EXI LINDII ORES						
Financing sources						
	Domestic private	Domestic public	International: PEPFAR	International: Global Fund	International: all others	Total
Last available report: 2022	US\$ 0	US\$ 0	US\$ 0	US\$ 0	US\$ 0	US\$ 0

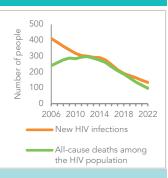
ASIA AND THE PACIFIC 69

EPIDEMIC TRANSITION METRICS









Change in new
HIV infections
since 2010

-58%

%

Change in AIDSrelated deaths = -73%
since 2010

Incidence:
prevalence = 3.3%
ratio

Incidence: =

e: = 1.4

KEY POPULATIONS					
	Sex workers	Men who have sex with men	People who inject drugs	Transgender people	Prisoners
Estimated size of population	30 000	73 800	2700	2200	
HIV prevalence	0.3%	0.2%		0.5%	0%
HIV testing and status awareness	29.9%	40.3%	7.7%	36.9%	
Antiretroviral therapy coverage					
Condom use	83.6%	82.8%	25.5%	76.3%	
Coverage of HIV prevention programmes	12.7%	27%	2.7%	38.5%	
Avoidance of health care because of stigma and discrimination	6.8%	5.2%	7.7%		
Experience of sexual and/or physical violence					

HIV TESTING AND TREATMENT CASCADE



All ages	86% [76–98%]	68% [61–78%]	57% [50–64%]
	3525	2813	2321
Children (0-14)	% [–%]	% [–%]	% [–%]
	44	35	31
Women (15+)	78% [70–88%]	56% [50–63%]	49% [43–54%]
	927	664	573
Men (15+)	88% [76–100%]	73% [63–83%]	59% [51–68%]
	2554	2114	1717

ELIMINATION OF VERTICAL TRANSMISSION

	2015	2022
Percentage of pregnant women living with HIV accessing antiretroviral medicines	% [–%]	% [–%]
Final vertical transmission rate including during breastfeeding	% [–%]	% [–%]
Early infant diagnosis	% [–%]	% [–%]

Estimated number of incident tuberculosis cases among people living with HIV (2021)	100 [62–150]
People living with HIV who started TB preventive therapy (2021)	38.8
Cervical cancer screening of women living with HIV	

People coinfected with HIV and hepatitis C virus starting hepatitis C treatment

HIV COMORBIDITIES

HIV PREVENTION

Adults aged 15+ years with unsuppressed viral load

<0.1%

80.5%

Knowledge of HIV prevention among young people aged 15–24 years

— Women

— Men

Condom use at last sex with a non-marital, non-cohabiting partner among people aged 15–49 years

...

— Women

— Men

Women aged 15–49 years who have their demand for family planning satisfied by modern methods (2016)

Men aged 15–49 years who are circumcised Applicable

Voluntary medical male circumcisions Not performed according to national standards applicable

People who received PrEP at least once during the reporting period (2020)

24

Harm reduction

- Use of sterile injecting equipment at last injection (2018)
- Needles and syringes distributed per person who injects
- Coverage of opioid substitution therapy
- Naloxone available (2023)