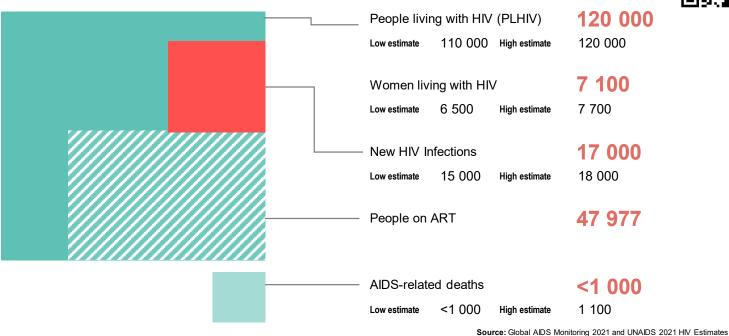
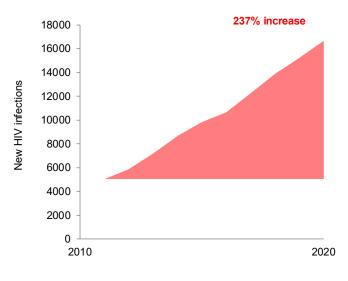
SNAPSHOT 2021

PHILIPPINES

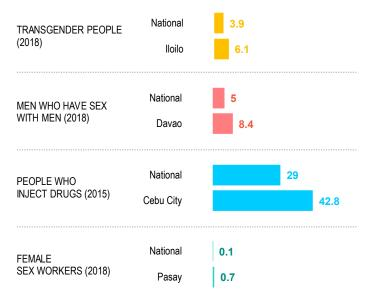


New HIV infections trend

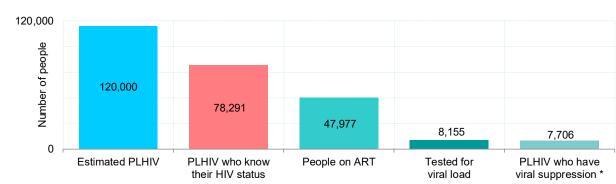


Source: UNAIDS 2021 HIV Estimates

HIV prevalence (%)



Source: Serological surveys and Global AIDS Monitoring Reporting



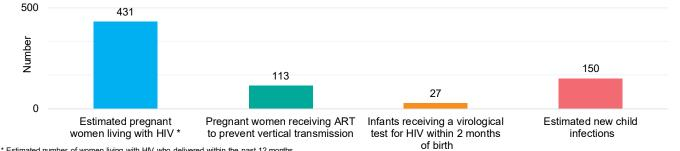
Treatment cascade, 2020

 * Number of people on ART who received a viral load test in the past year and have viral load of <1000 copies/ml

Source: Global AIDS Monitoring 2021 and UNAIDS 2021 HIV Estimates



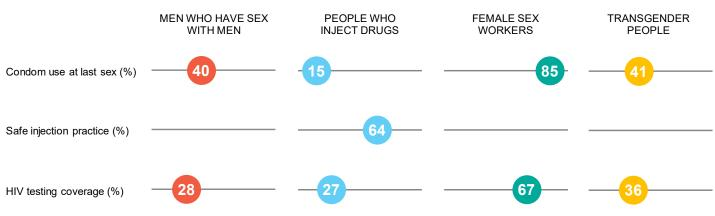
PMTCT cascade, 2020



* Estimated number of women living with HIV who delivered within the past 12 months

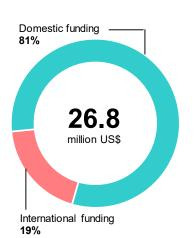
Behaviour and response

Source: Global AIDS Monitoring 2021 and UNAIDS 2021 HIV Estimates



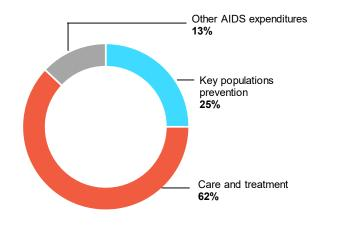
AIDS financing, 2017





AIDS spending by service category

Source: Global AIDS Response Progress Reporting and Global AIDS Monitoring Reporting



Source: NASA 2017

Stigma index

Percent of PLHIV respondents who avoided going to a local clinic when needed because of HIV status

n/a

