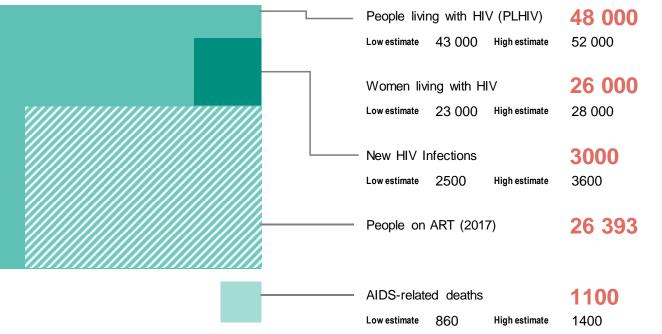


# PAPUA NEW GUINEA COUNTRY SNAPSHOT





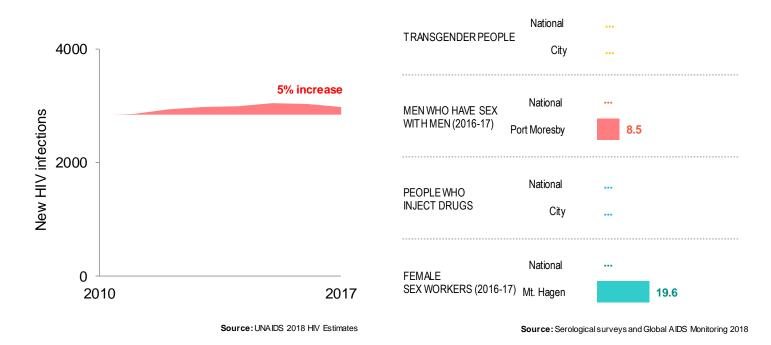
## PAPUA NEW GUINEA



Source: Global AIDS Monitoring 2018 and UNAIDS 2018 Estimates

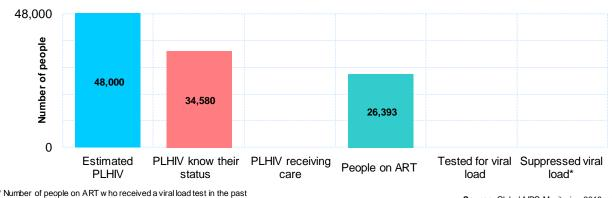
#### **New HIV infections trend**

## HIV prevalence (%)



#### Treatment cascade, 2017

year and have viral load of <1000 copies/ml



Source: Global AIDS Monitoring 2018 and UNAIDS 2018 Estimates

### Prevention of mother-to-child transmission (PMTCT), 2017

