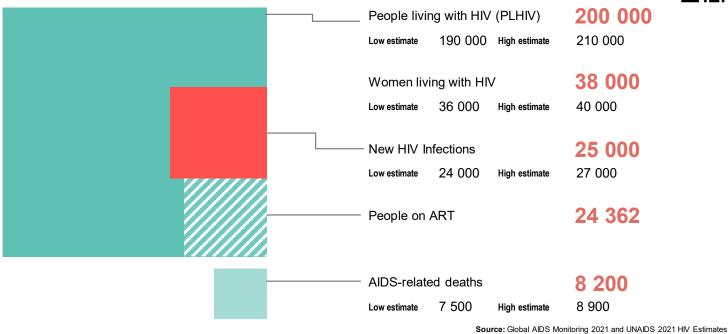


PAKISTAN





New HIV infections trend



TRANSGENDER PEOPLE

MEN WHO HAVE SEX

WITH MEN (2016-2017)

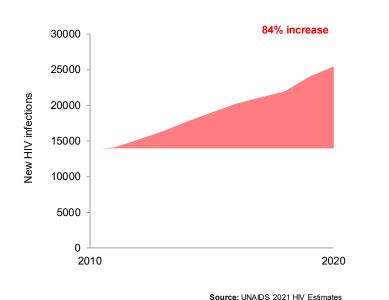
(2016-2017)

National*

Larkana

National*

Karachi





* Weighted HIV prevalence

Source: Serological surveys and Global AIDS Monitoring Reporting

7.1

5.4

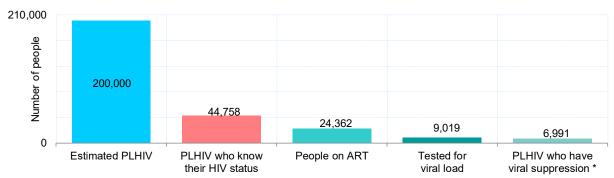
9.2

18.2

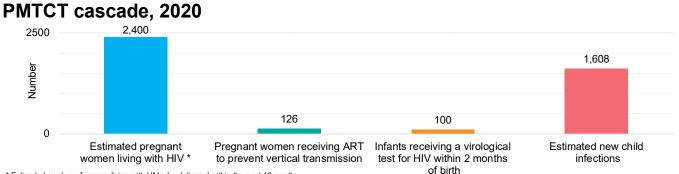
38.4

50.8





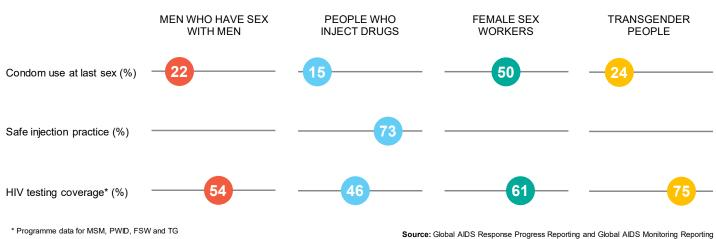
* Number of people on ART who received a viral load test in the past year and have viral load of <1000 copies/ml



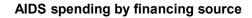
* Estimated number of women living with HIV who delivered within the past 12 months

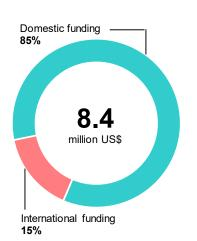
Behaviour and response

Source: Global AIDS Monitoring 2021 and UNAIDS 2021 HIV Estimates

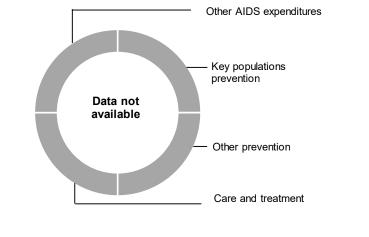


AIDS financing, 2019





AIDS spending by service category



Source: UNAIDS HIV Financial Dashboard

n/a

Stigma index

Percent of PLHIV respondents who avoided going to a local clinic when needed because of HIV status

