2017

PAKISTAN COUNTRY SNAPSHOT

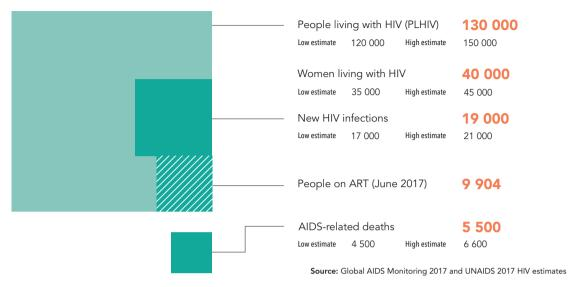




SNAPSHOT 2017

Pakistan



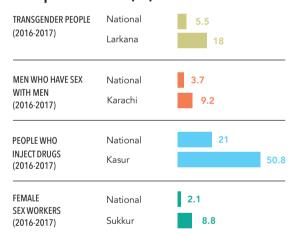


New HIV infections trend

20 000 - 39% increase Section 15 000 - 39% increase 10 000 - 400

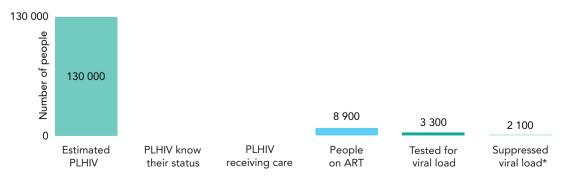
Source: UNAIDS 2017 HIV estimates

HIV prevalence (%)



Sources: Serological surveys and Global AIDS Monitoring 2017

Treatment cascade, 2016

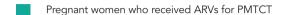


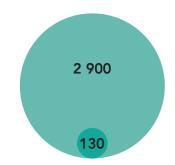
 $^{^{\}star}$ Number of people on ART who received a viral load test in the past year and have VL of <1000 copies/ml

Source: Global AIDS Monitoring 2017 and UNAIDS 2017 HIV estimates

Prevention of mother-to-child transmission (PMTCT), 2016

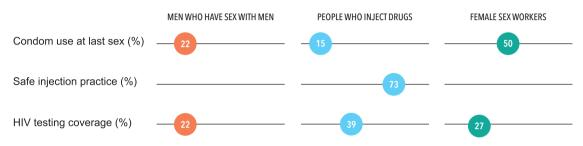
Estimated number of pregnant women living with HIV





Source: Global AIDS Monitoring 2017 and UNAIDS 2017 HIV estimates

Behaviour and response

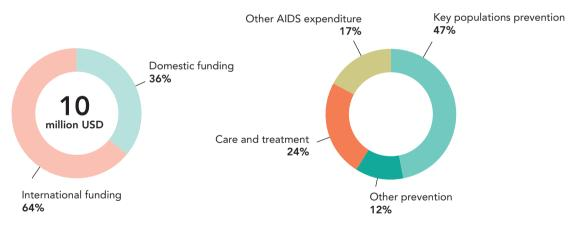


Source: Global AIDS Response Progress Reporting and Global AIDS Monitoring 2017

AIDS financing, 2013

AIDS spending by financing source

AIDS spending by service category



Source: Global AIDS Response Progress Reporting

Stigma Index

Percent of PLHIV respondents who avoided going to a local clinic when needed because of HIV status



Punitive laws

Criminalization of same-sex sexual activities



Compulsory detention centre for people who use drugs



Criminalization of sex work



Criminalization HIV transmission or exposure

NO INFORMATION AVAILABLE

HIV-related restrictions on entry, stay and residence

