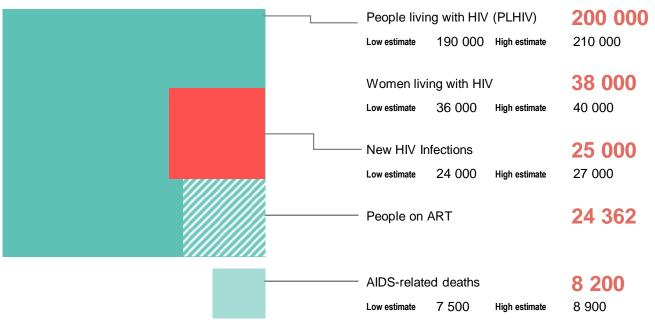
PAKISTAN



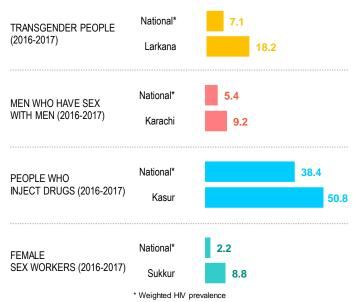
Source: Global AIDS Monitoring 2021 and UNAIDS 2021 HIV Estimates

New HIV infections trend

30000 - 84% increase 25000 - 15000 - 10000 - 5000 - 0 2010 2020

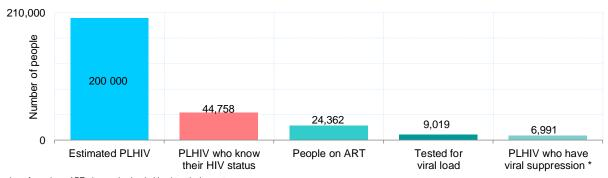
Source: UNAIDS 2021 HIV Estimates

HIV prevalence (%)



Source: Serological surveys and Global AIDS Monitoring Reporting

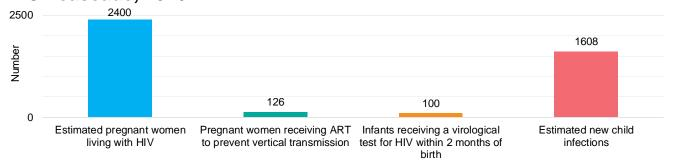
Treatment cascade, 2020



^{*} Number of people on ART who received a viral load test in the past year and have viral load of <1000 copies/ml

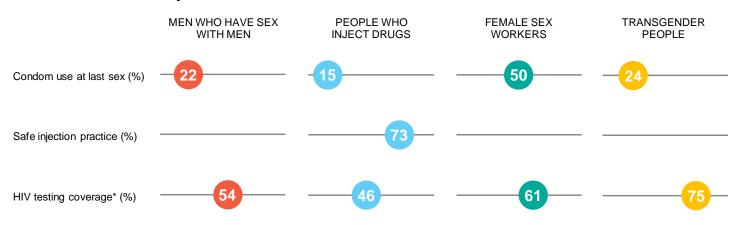
Source: Global AIDS Monitoring 2021 and UNAIDS 2021 HIV Estimates

PMTCT cascade, 2020



Source: Global AIDS Monitoring 2021 and UNAIDS 2021 HIV Estimates

Behaviour and response

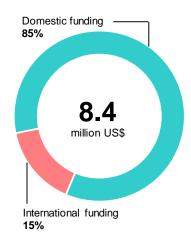


^{*} Programme data for MSM, PWID, FSW and TG

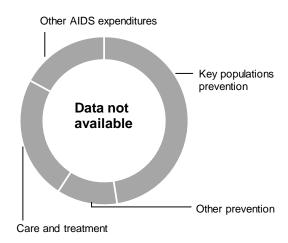
Source: Global AIDS Response Progress Reporting and Global AIDS Monitoring Reporting

AIDS financing, 2019

AIDS spending by financing source



AIDS spending by service category



Source: UNAIDS HIV Financial Dashboard

Stigma index

Percent of PLHIV respondents who avoided going to a local clinic when needed because of HIV status



Punitive laws

Criminalization of TG people

NO

Criminalization of sex work

Criminalization of same sex sexual acts

YES*

* Death penalty

Law allows for possession of a certain limited amount of drugs for personal use

NO

Parental consent for adolescents to access HIV testing

access HIV test

Laws or policies restricting the entry, stay and residence of people living with HIV



