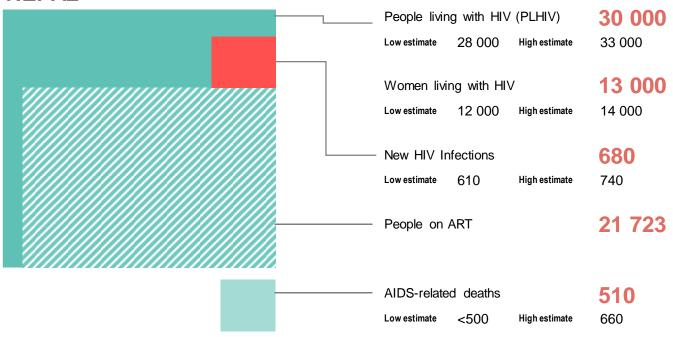
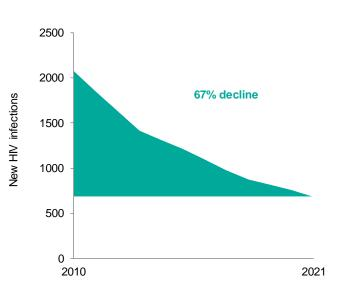
### **NEPAL**



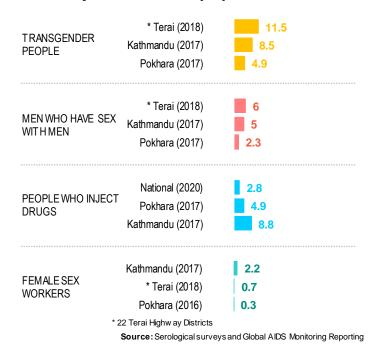
Source: Global AIDS Monitoring 2022 and UNAIDS 2022 HIV Estimates

#### **New HIV infections trend**

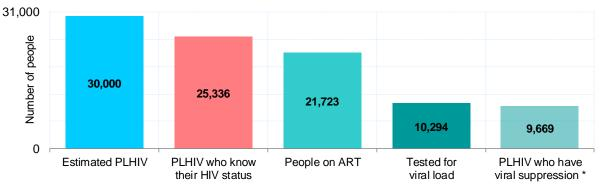


#### Source: UNAIDS 2022 HIV Estimates

# HIV prevalence (%)

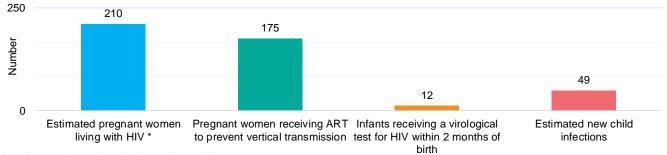


# Treatment cascade, 2021



<sup>\*</sup> Number of people on ART w ho received a viral load test in the past year and have viral load of <1000 copies/ml

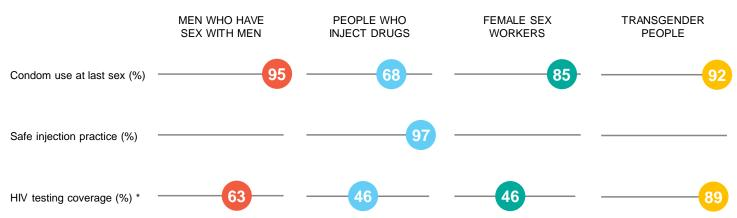
### PMTCT cascade, 2021



<sup>\*</sup> Estimated number of women living with HIV who delivered within the past 12 months

Source: Global AIDS Monitoring 2022 and UNAIDS 2022 HIV Estimates

### Behaviour and response



<sup>\*</sup> Denominator used for calculating HIV testing coverage is total sample size of survey

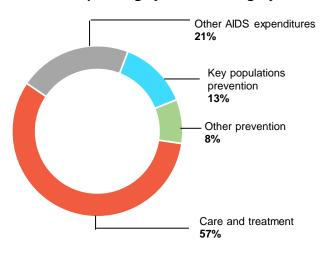
Source: Global AIDS Response Progress Reporting and Global AIDS Monitoring Reporting

## AIDS financing, 2021

#### AIDS spending by financing source



#### AIDS spending by service category



Source: UNAIDS HIV Financial Dashboard

## Stigma index, 2022

Percent of PLHIV respondents who avoided going to a local clinic when needed because of HIV status

5.3

#### **Punitive laws**

Criminalization of TG people

Criminalization of sex work

YES

Criminalization of same sex sexual acts

NO

Law allows for possession of a certain limited amount of drugs for personal use

NO

Parental consent for adolescents to access HIV testing



\* For adolescents younger than 16 yr Laws or policies restricting the entry, stay and residence of people living with HIV

