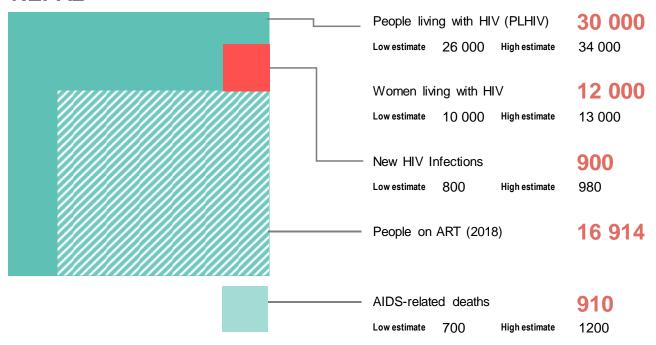
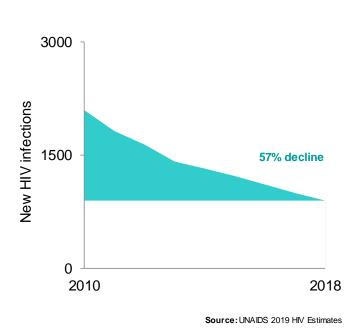
NEPAL

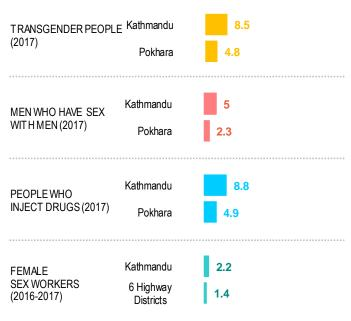


Source: Global AIDS Monitoring 2019 and UNAIDS 2019 Estimates

New HIV infections trend

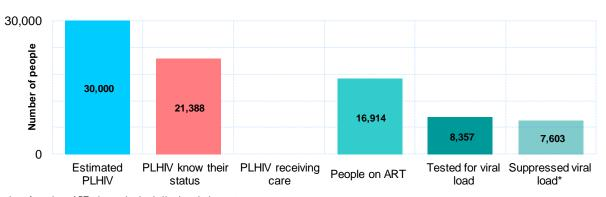


HIV prevalence (%)



Source: Serological surveys and Global AIDS Monitoring 2018

Treatment cascade, 2018

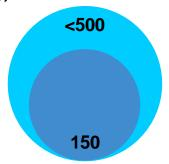


 $^{^{\}star}$ Number of people on ART w ho received a viral load test in the past year and have viral load of <1000 copies/ml

Elimination of vertical transmission (eVT), 2018

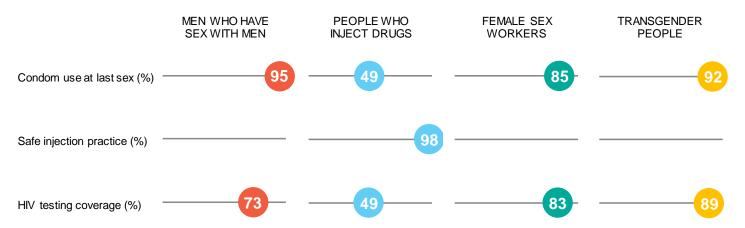
Estimated pregnant women living with HIV

Pregnant women living with HIV who received ARVs for PMTCT



Source: Global AIDS Monitoring 2019 and UNAIDS 2019 Estimates

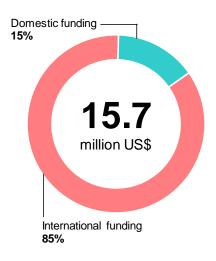
Behaviour and response



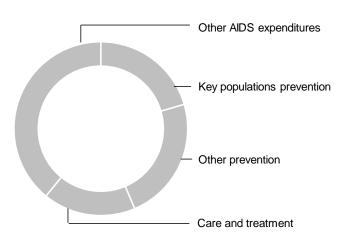
Source: Global AIDS Response Progress Reporting and Global AIDS Monitoring Reporting

AIDS financing, 2018

AIDS spending by financing source



AIDS spending by service category



Source: Global AIDS Monitoring 2019

Stigma index, 2011

Percent of PLHIV respondents who avoided going to a local clinic when needed because of HIV status

11%

Punitive laws

Criminalization of same-sex sexual activities

Compulsory detention centres for people who use drugs

Criminalization of sex work

Criminalization of HIV transmission or exposure

NO INFORMATION

HIV-related restrictions on entry, stay and residence



