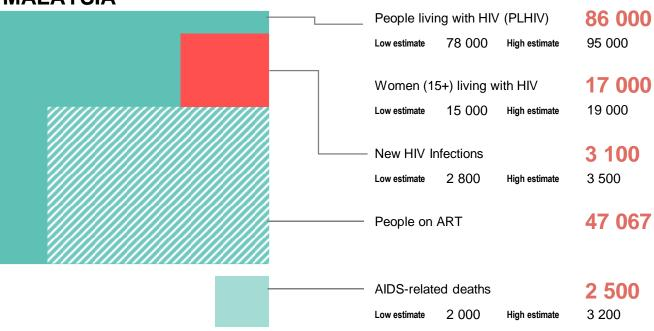
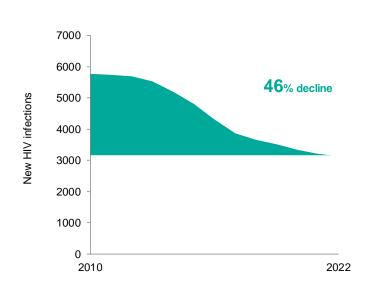
## **MALAYSIA**



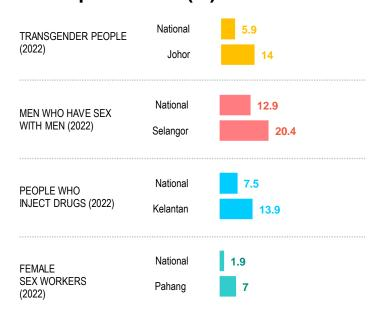
Source: Global AIDS Monitoring 2023 and UNAIDS 2023 HIV Estimates

### **New HIV infections trend**



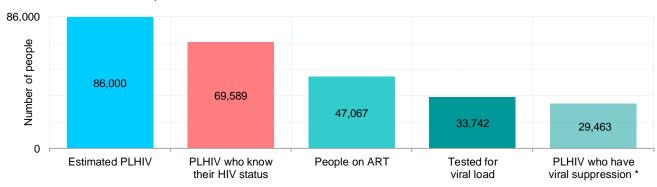
### Source: UNAIDS 2023 HIV Estimates

# HIV prevalence (%)



Source: Serological surveys and Global AIDS Monitoring Reporting

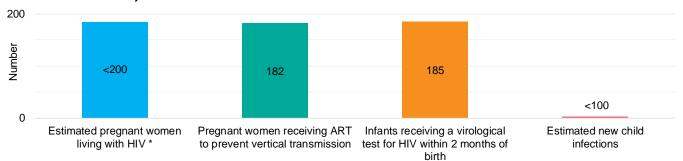
# Treatment cascade, 2022



<sup>\*</sup> Number of people on ART who received a viral load test in the past year and have viral load of <1000 copies/ml

Source: Global AIDS Monitoring 2023 and UNAIDS 2023 HIV Estimates

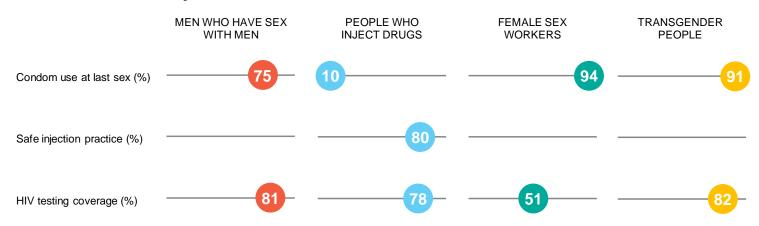
# PMTCT cascade, 2022



<sup>\*</sup> Estimated number of women living with HIV who delivered within the past 12 months

Source: Global AIDS Monitoring 2023 and UNAIDS 2023 HIV Estimates

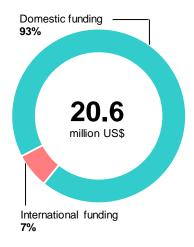
## Behaviour and response



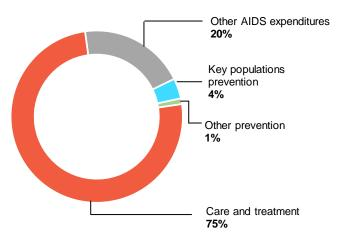
Source: Global AIDS Monitoring Reporting

## AIDS financing, 2022

#### AIDS spending by financing source



#### AIDS spending by service category



Source: Global AIDS Monitoring Reporting and UNAIDS HIV Financial Dashboard

# Stigma index

Percent of PLHIV respondents who avoided going to a local clinic when needed because of HIV status



### **Punitive laws**

Criminalization of TG people

Criminalization of sex work

Criminalization of same sex sexual acts

Law allows for possession of a certain limited amount of drugs for personal use

Parental consent for adolescents to

access HIV testing



Laws or policies restricting the entry, stay and residence of people living with HIV



\* For adolescents <18 yr