### 2017

## MALAYSIA COUNTRY SNAPSHOT

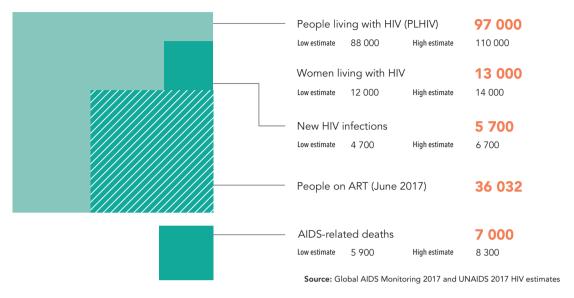




#### **SNAPSHOT 2017**

#### Malaysia

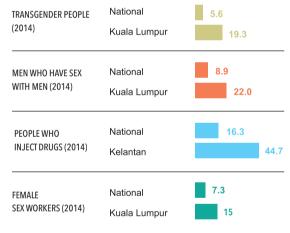




#### New HIV infections trend

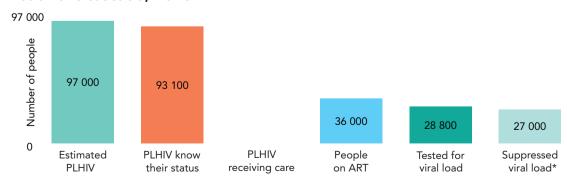
# 10 000 | 8 000 | 35% decline | 35% decline | 2000 | 2010 | 2016 | Source: UNAIDS 2017 HIV estimates

#### HIV prevalence (%)



Sources: Serological surveys and Global AIDS Monitoring 2017

#### Treatment cascade, 2016

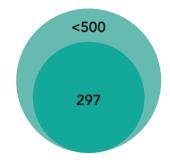


 $<sup>^{\</sup>star}$  Number of people on ART who received a viral load test in the past year and have VL of <1000 copies/ml

Source: Global AIDS Monitoring 2017 and UNAIDS 2017 HIV estimates

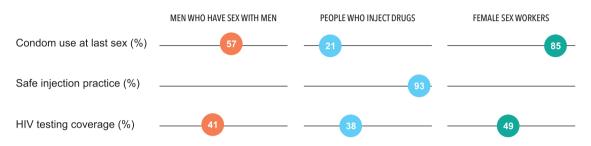
#### Prevention of mother-to-child transmission (PMTCT), 2016

- Estimated number of pregnant women living with HIV
- Pregnant women who received ARVs for PMTCT



Source: Global AIDS Monitoring 2017 and UNAIDS 2017 HIV estimates

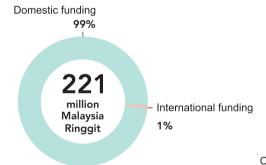
#### Behaviour and response



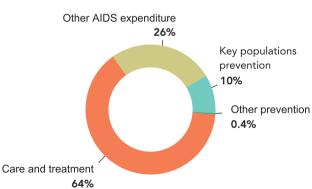
Source: Global AIDS Response Progress Reporting

#### AIDS financing, 2016





#### AIDS spending by service category



Source: Global AIDS Monitoring 2017

#### Stigma Index

Percent of PLHIV respondents who avoided going to a local clinic when needed because of HIV status

n/a

#### **Punitive laws**

Criminalization of same-sex sexual activities



Compulsory detention centres for people who use drugs



Criminalization of sex work



Criminalization of HIV transmission or exposure



HIV-related restrictions on entry, stay and residence

