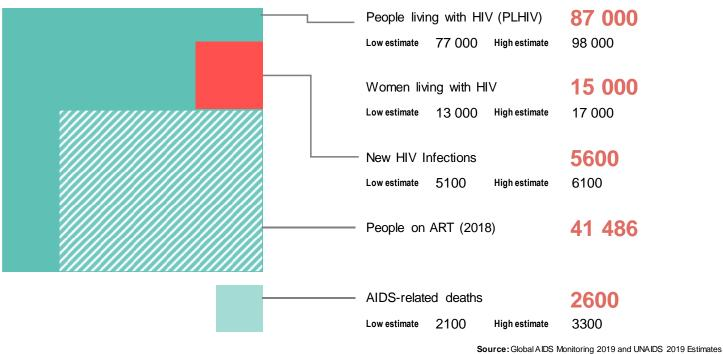
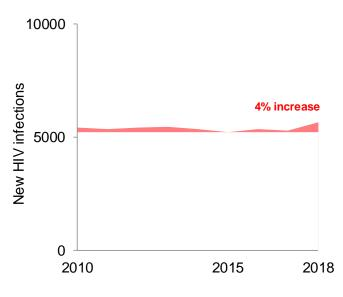
#### **SNAPSHOT 2019**

#### **MALAYSIA**

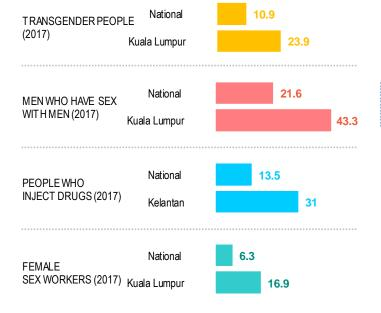


### New HIV infections trend

## HIV prevalence (%)

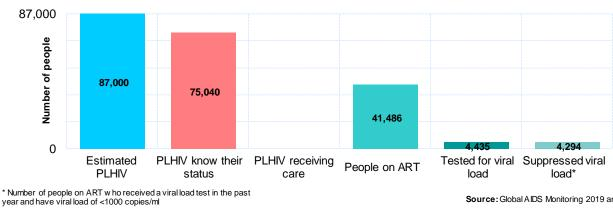


Source: UNAIDS 2019 HIV Estimates

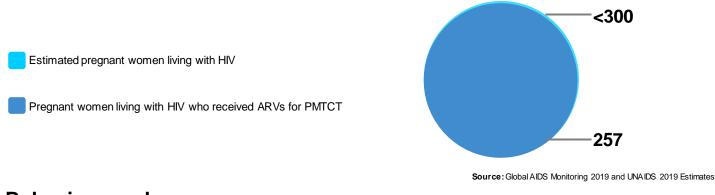


Source: Serological surveys and Global AIDS Monitoring 2018

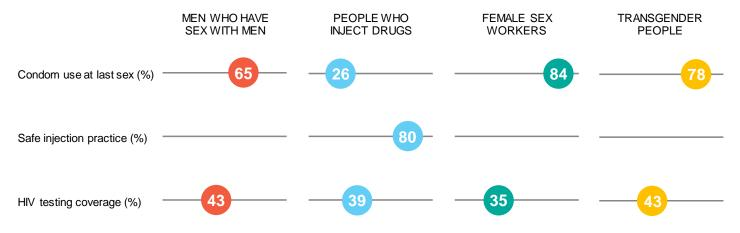
### Treatment cascade, 2018



## Prevention of mother-to-child transmission (PMTCT), 2018

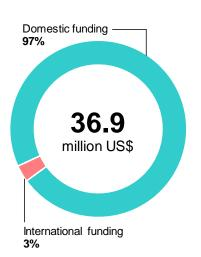


### **Behaviour and response**



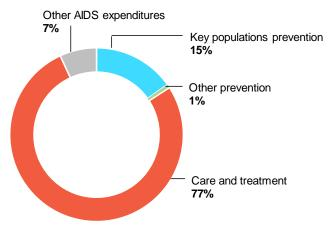
### AIDS financing, 2017

#### AIDS spending by financing source



#### AIDS spending by service category

Source: Global AIDS Response Progress Reporting and Global AIDS Monitoring 2018



Source: Global AIDS Monitoring Reporting

# **Stigma index**

Percent of PLHIV respondents who avoided going to a local clinic when needed because of HIV status

