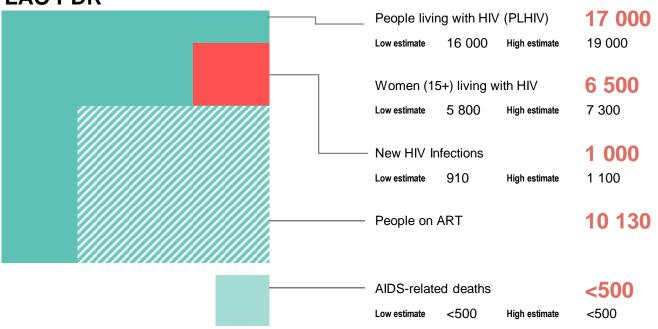
LAO PDR

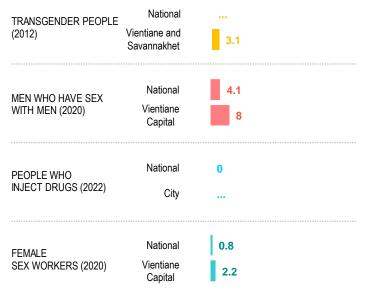


Source: Global AIDS Monitoring 2023 and UNAIDS 2023 HIV Estimates

New HIV infections trend

2000 | 1500 | 6% decline | 1000 | 500 | 2010 | 2022

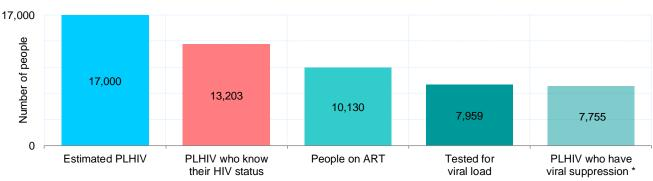
HIV prevalence (%)



Source: UNAIDS 2023 HIV Estimates

Source: Serological surveys and Global AIDS Monitoring Reporting

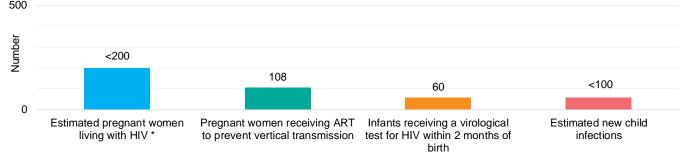
Treatment cascade, 2022



 $^{^{\}star}$ Number of people on ART who received a viral load test in the past year and have viral load of <1000 copies/ml

Source: Global AIDS Monitoring 2023 and UNAIDS 2023 HIV Estimates

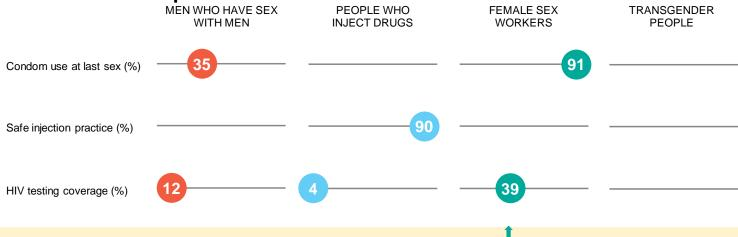
PMTCT cascade, 2022



^{*} Estimated number of women living with HIV who delivered within the past 12 months

Source: Global AIDS Monitoring 2023 and UNAIDS 2023 HIV Estimates

Behaviour and response

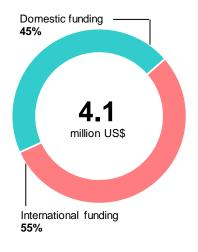


Number of people who received any PrEP product at least once during 2022

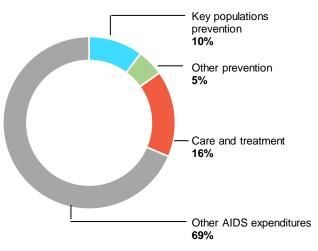
Source: Global AIDS Monitoring Reporting

AIDS financing, 2022

AIDS spending by financing source



AIDS spending by service category



Source: Global AIDS Monitoring Reporting and UNAIDS HIV Financial Dashboard

Stigma index, 2012

Percent of PLHIV respondents who avoided going to a local clinic when needed because of HIV status

36%

Punitive laws

Criminalization of TG people

Criminalization of sex work

Criminalization of same sex sexual acts

limited amount of drugs for personal use

possession of a certain

Law allows for

Parental consent for adolescents to access HIV testing

Laws or policies restricting the entry, stay and residence of people living with HIV









