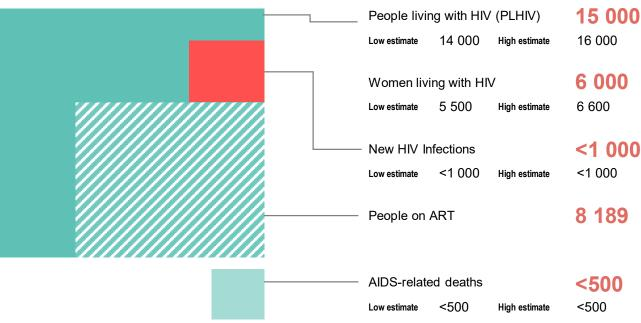
LAO PDR





Source: Global AIDS Monitoring 2021 and UNAIDS 2021 HIV Estimates

New HIV infections trend

1200 14% decline 1000 - 800 - 600 - 400 - 200 - 2010 2020

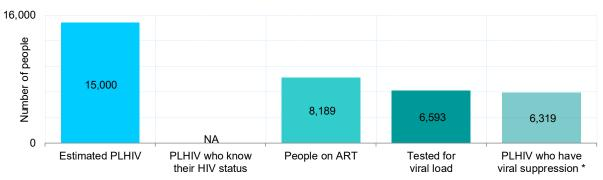
Source: UNAIDS 2021 HIV Estimates

HIV prevalence (%)



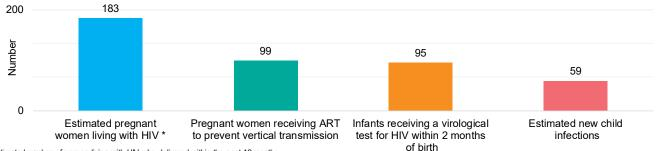
Source: Serological surveys and Global AIDS Monitoring Reporting

Treatment cascade, 2020



 $^{^{\}star}$ Number of people on ART who received a viral load test in the past year and have viral load of <1000 copies/ml

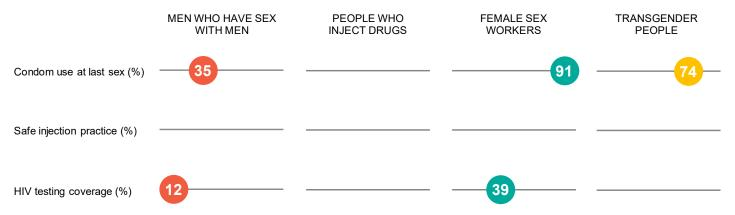
PMTCT cascade, 2020



* Estimated number of women living with HIV who delivered within the past 12 months

Source: Global AIDS Monitoring 2021 and UNAIDS 2021 HIV Estimates

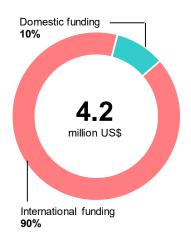
Behaviour and response



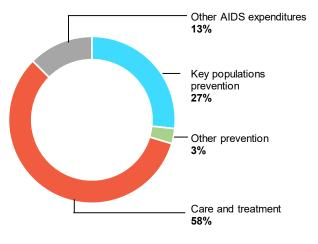
Source: Global AIDS Response Progress Reporting and Global AIDS Monitoring Reporting

AIDS financing, 2020

AIDS spending by financing source



AIDS spending by service category



Source: UNAIDS HIV Financial Dashboard

Stigma index, 2012

Percent of PLHIV respondents who avoided going to a local clinic when needed because of HIV status

36%

Punitive laws

Criminalization of TG people

Criminalization of sex work

Criminalization of same sex sexual acts

Law allows for possession of a certain limited amount of drugs for personal use Parental consent for adolescents to access HIV testing Laws or policies restricting the entry, stay and residence of people living with HIV











