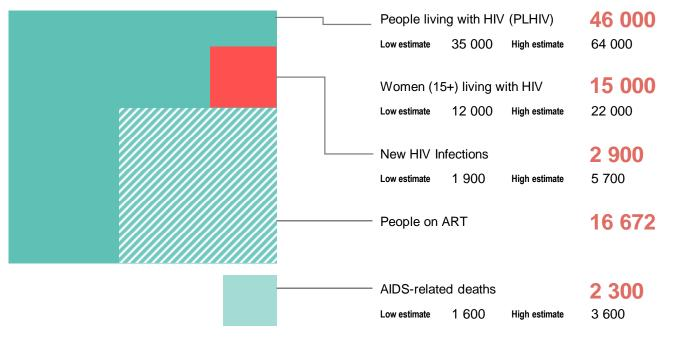
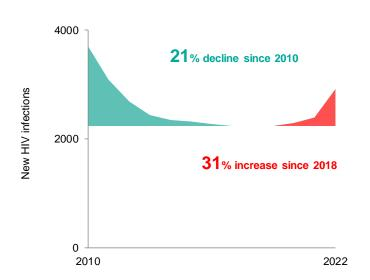
SNAPSHOT 2023

IRAN (ISLAMIC REPUBLIC OF)



Source: Global AIDS Monitoring 2023 and UNAIDS 2023 HIV Estimates

New HIV infections trend



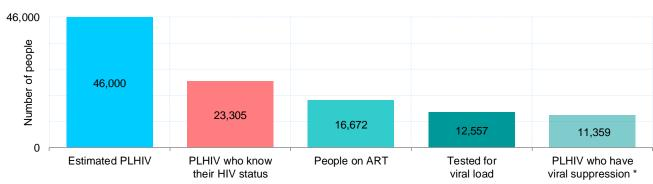
HIV prevalence (%)

TRANSGENDER PEOPLE	National	
	City	
MEN WHO HAVE SEX WITH MEN	National City	•••
PEOPLE WHO INJECT DRUGS (2019-20)	National City	3.6
FEMALE SEX WORKERS (2020)	National City	1.6

Source: UNAIDS 2023 HIV Estimates

Source: Serological surveys and Global AIDS Monitoring Reporting

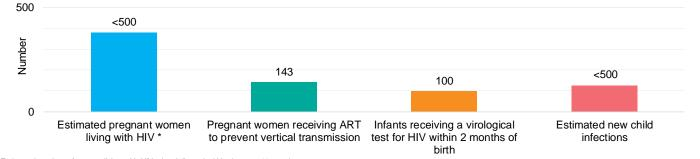




* Number of people on ART who received a viral load test in the past year and have viral load of <1000 copies/ml

Source: Global AIDS Monitoring 2023 and UNAIDS 2023 HIV Estimates

PMTCT cascade, 2022

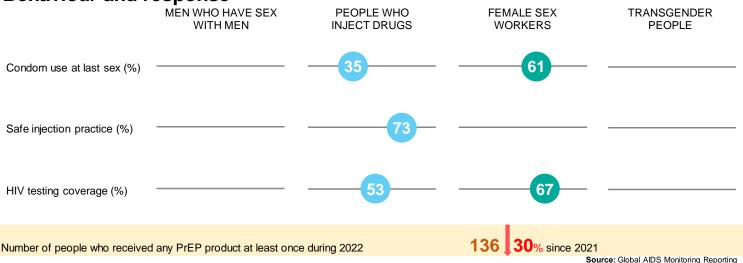


Source: Global AIDS Monitoring 2023 and UNAIDS 2023 HIV Estimates

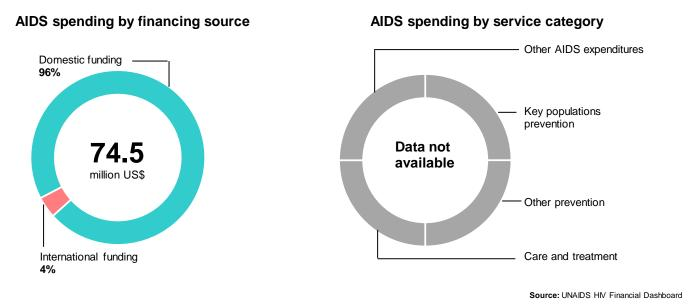
23%

* Estimated number of women living with HIV who delivered within the past 12 months

Behaviour and response



AIDS financing, 2012



Stigma index 2022

Percent of PLHIV respondents who avoided going to a local clinic when needed because of HIV status

