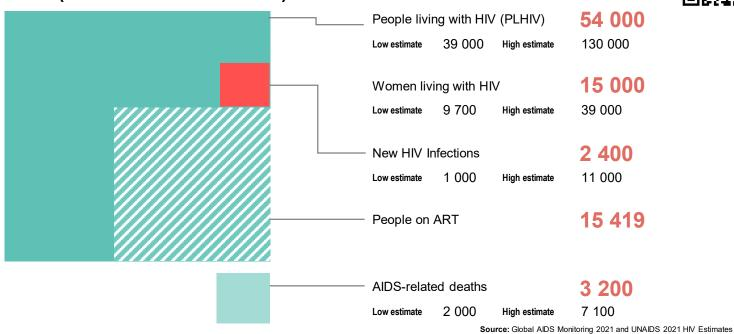
IRAN (ISLAMIC REPUBLIC OF)

SNAPSHOT 2021



New HIV infections trend

6000 5000 4000 3000 51% decline 2000 1000 2010 2020

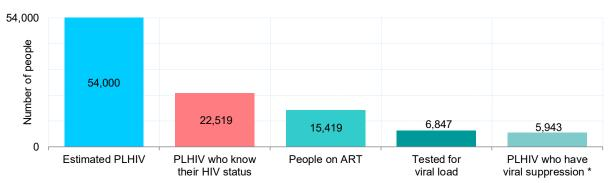
Source: UNAIDS 2021 HIV Estimates

HIV prevalence (%)

TRANSGENDER PEOPLE	National	1.9
(2014)	City	
MEN WHO HAVE SEX WITH MEN	National City	
PEOPLE WHO INJECT DRUGS (2018)	National City	3.1
FEMALE	National	1.6
SEX WORKERS (2020)	City	

Source: Serological surveys and Global AIDS Monitoring Reporting

Treatment cascade, 2020

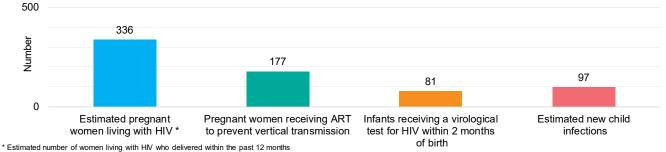


* Number of people on ART who received a viral load test in the past year and have viral load of <1000 copies/ml

Source: Global AIDS Monitoring 2021 and UNAIDS 2021 HIV Estimates

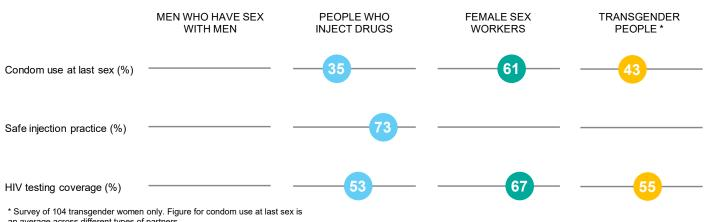


PMTCT cascade, 2020



Behaviour and response

Source: Global AIDS Monitoring 2021 and UNAIDS 2021 HIV Estimates



an average across different types of partners


AIDS financing, 2012



AIDS spending by service category

Source: Global AIDS Response Progress Reporting and Global AIDS Monitoring Reporting

n/a



Stigma index

Percent of PLHIV respondents who avoided going to a local clinic when needed because of HIV status

Punitive laws

