

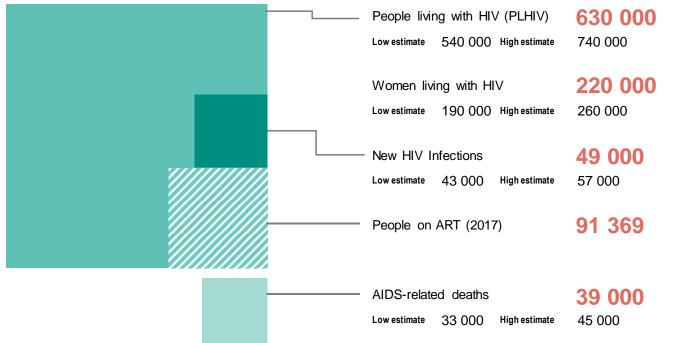
INDONESIA COUNTRY SNAPSHOT





SNAPSHOT 2018

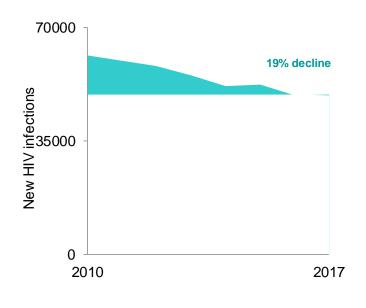
INDONESIA



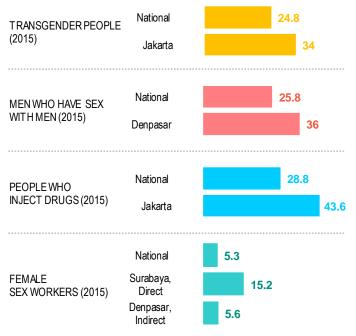
Source: Global AIDS Monitoring 2018 and UNAIDS 2018 Estimates

New HIV infections trend



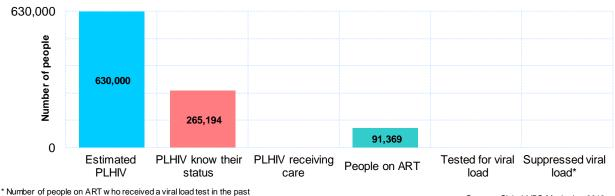


Source: UNAIDS 2018 HIV Estimates



Source: Serological surveys and Global AIDS Response Progress Reporting

Treatment cascade, 2017



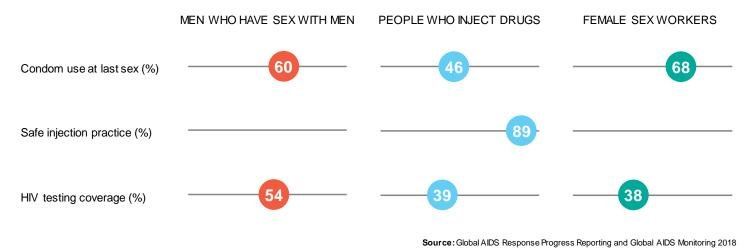
* Number of people on ART who received a viral load test in the p year and have viral load of <1000 copies/ml</p> Source: Global AIDS Monitoring 2018 and UNAIDS 2018 Estimates

Prevention of mother-to-child transmission (PMTCT), 2017



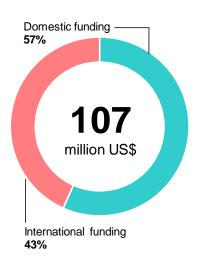
Source: Global AIDS Monitoring 2018 and UNAIDS 2018 Estimates

Behaviour and response

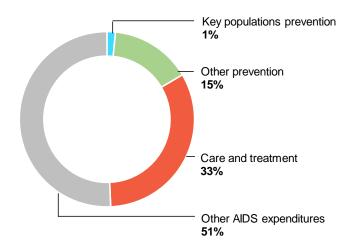


AIDS financing, 2014

AIDS spending by financing source



AIDS spending by service category



Source: Global AIDS Response Progress Reporting

Stigma index

Percent of PLHIV respondents who avoided going to a local clinic when needed because of HIV status

Punitive laws

Criminalization of same-sex sexual activities

Compulsory detention centres for people who use drugs

NO, BUT EXCEPTIONS APPLY se drugs YES Criminalization of sex work

NO, BUT EXCEPTIONS

APPLY

Criminalization of HIV transmission or exposure

NO

n/a

HIV-related restrictions on entry, stay and residence