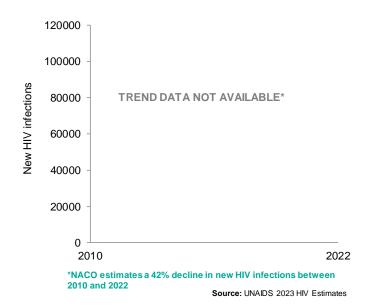
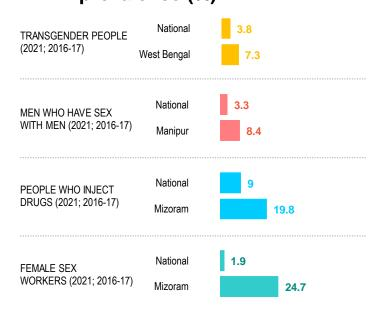


Source: Global AIDS Monitoring 2023 and UNAIDS 2023 HIV Estimates

New HIV infections trend

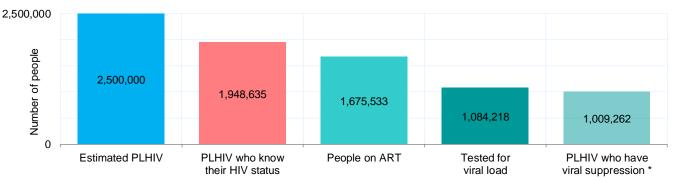


HIV prevalence (%)



Source: Serological surveys and Global AIDS Monitoring Reporting

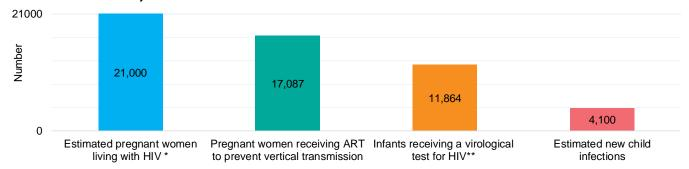
Treatment cascade, 2022



 $^{^{\}star}$ Number of people on ART who received a viral load test in the past year and have viral load of <1000 copies/ml

Source: Global AIDS Monitoring 2023 and UNAIDS 2023 HIV Estimates

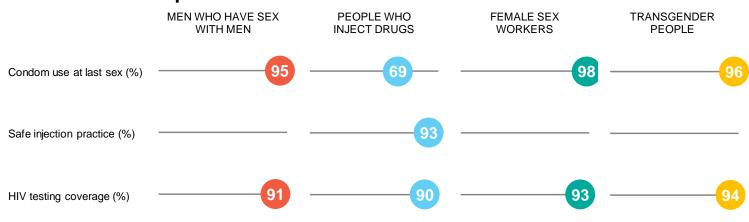
PMTCT cascade, 2022



^{*} Estimated number of women living with HIV who delivered within the past 12 months; **within 6 weeks to 6 months of birth

Source: Global AIDS Monitoring 2023 and UNAIDS 2023 HIV Estimates

Behaviour and response



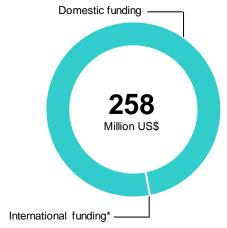
Number of people who received any PrEP product at least once during 2022

2,613

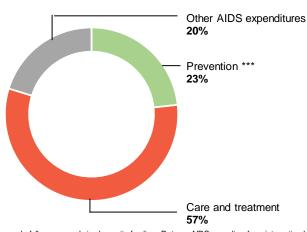
Source: HIV Sentinel Surveillance (2021) and Global AIDS Monitoring Reporting

AIDS financing, 2022

AIDS spending by financing source*



AIDS spending by service category**



^{*} Funding of the AIDS response in India is nearly fully resourced via domestic funding, Data on AIDS spending from international resources are not available; **Distribution of AIDS spending by service category is based on domestic funding only; *** Prevention spending breakdown on key populations is not available.

Source: UNAIDS HIV Financial Dashboard and Global AIDS Monitoring Reporting

Stigma index

Percent of PLHIV respondents who avoided going to a local clinic when needed because of HIV status

n/a

Punitive laws

Criminalization of TG people

G people

NO

of sex work

Criminalization

YES

Criminalization of same sex sexual acts

NO

Law allows for possession of a certain limited amount of drugs for personal use

NO

Parental consent for adolescents to access HIV testing



Laws or policies restricting the entry, stay and residence of people living with HIV



* For adolescents <18 yr