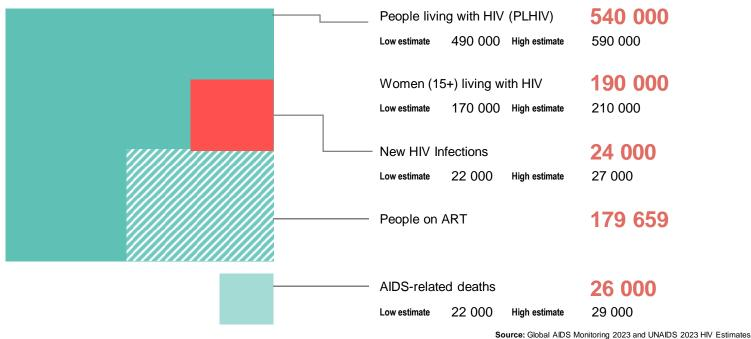
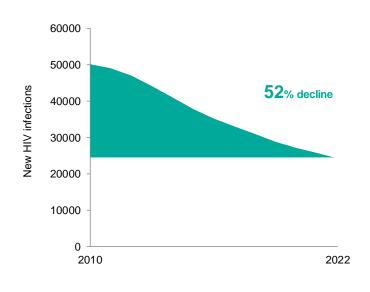
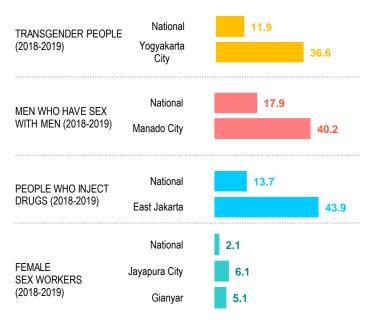
# **INDONESIA**



#### New HIV infections trend

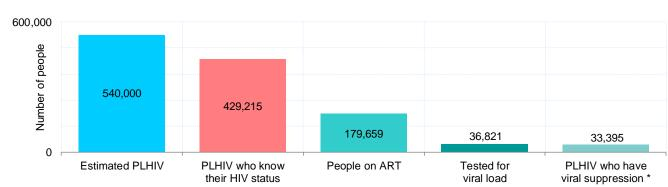






Source: UNAIDS 2023 HIV Estimates

Source: Serological surveys and Global AIDS Monitoring Reporting

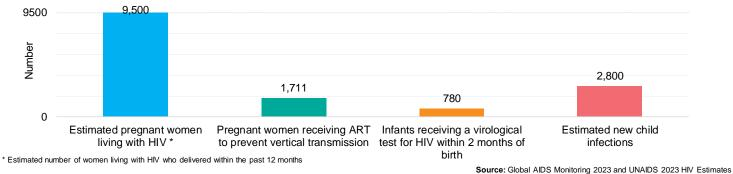


Treatment cascade, 2022

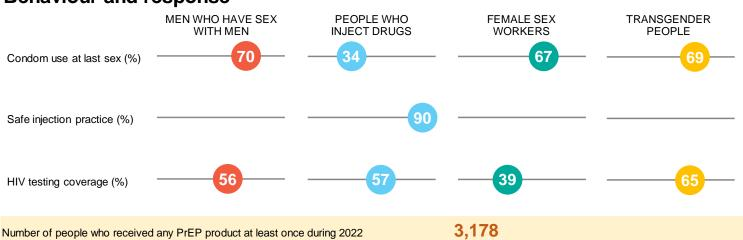
 $^{\ast}$  Number of people on ART who received a viral load test in the past year and have viral load of <1000 copies/ml

Source: Global AIDS Monitoring 2023 and UNAIDS 2023 HIV Estimates

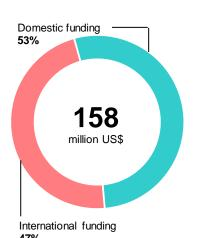
## PMTCT cascade, 2022



### Behaviour and response



### AIDS financing, 2020



AIDS spending by financing source

#### AIDS spending by service category



## Stigma index, 2020

Percent of PLHIV respondents who avoided going to a local clinic when needed because of HIV status

# **Punitive laws**



Laws or policies restricting the entry, stay and residence of people living with HIV

11%

Source: Global AIDS Monitoring Reporting



\*\* prohibit short and/or long stay and require HIV testing or disclosure for some permits