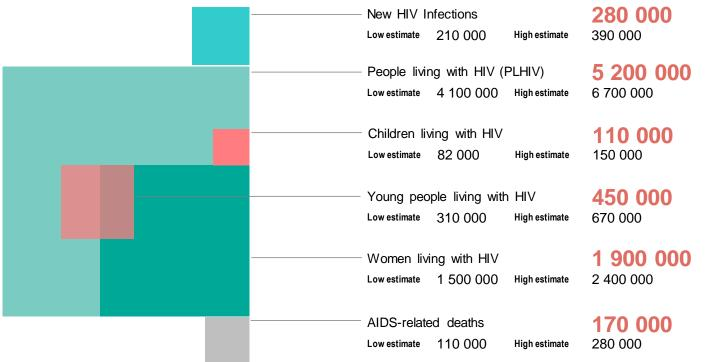
SNAPSHOTS

HIV Epidemic in Asia and the Pacific

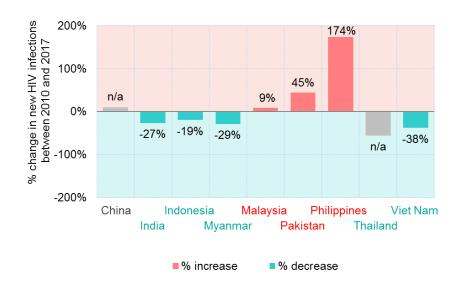


ASIA AND THE PACIFIC



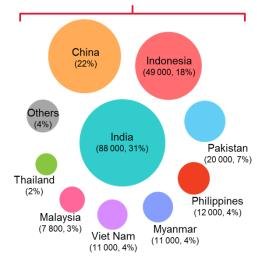
Source: Global AIDS Monitoring 2018 and UNAIDS 2018 Estimates

Percent change in new HIV infections between 2010 and 2017



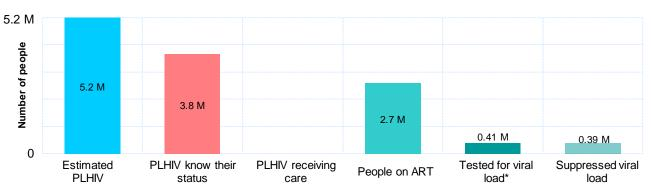
Distribution of new HIV infections by country, 2017

280 000 new HIV infections in Asia and the Pacific in 2017



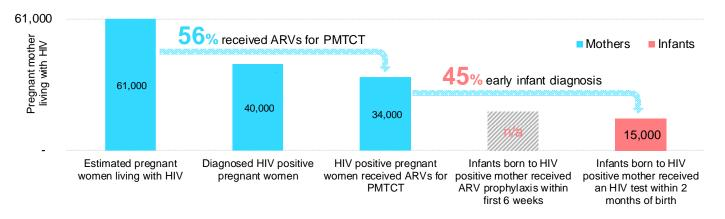
Source: UNAIDS 2018 HIV Estimates

Treatment cascade, 2017



^{*} China, India and Indonesia do not report viral load testing data in 2018 GAM reporting. Estimated 55% of PLHIV who are on treatment in 13 reported countries had tested for viral load in the past 12 months.

Service cascade of prevention of mother-to-child transmission, 2017



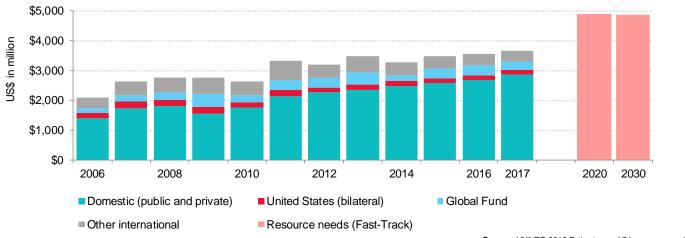
Source: Global AIDS Monitoring 2018 and UNAIDS 2018 Estimates

Behaviour and response



Source: Global AIDS Response Progress Reporting and Global AIDS Monitoring 2018

Resource availability and Fast-Track resource needs in Asia and the Pacific



Source: UNAIDS 2018 Estimates on HIV resource availability

Legal barriers to the HIV response remain in 38 UN Member States in Asia and the Pacific

