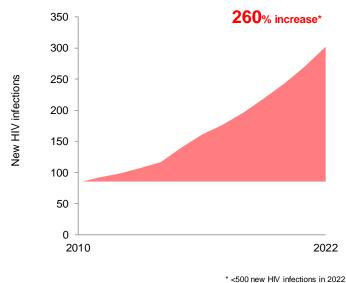


### New HIV infections trend

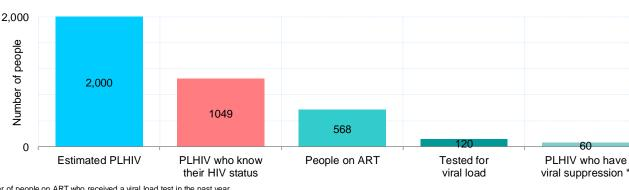


Source: UNAIDS 2023 HIV Estimates

# HIV prevalence (%)

TRANSGENDER PEOPLE	National	1.8
(2012)	City	
MEN WHO HAVE SEX WITH MEN (2012)	National City	0.5
PEOPLE WHO	National	
INJECT DRUGS	City	
FEMALE SEX WORKERS (2012)	National City	0

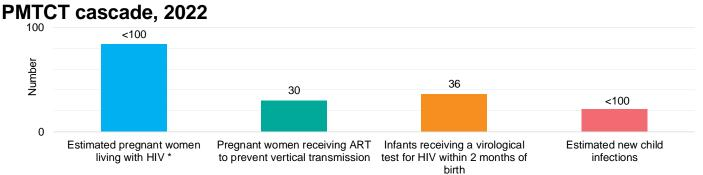
Source: Serological surveys and Global AIDS Monitoring Reporting



### Treatment cascade, 2022

 $^{\ast}$  Number of people on ART who received a viral load test in the past year and have viral load of <1000 copies/ml

Source: Global AIDS Monitoring 2023 and UNAIDS 2023 HIV Estimates

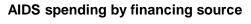


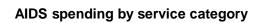
\* Estimated number of women living with HIV who delivered within the past 12 months

## Behaviour and response



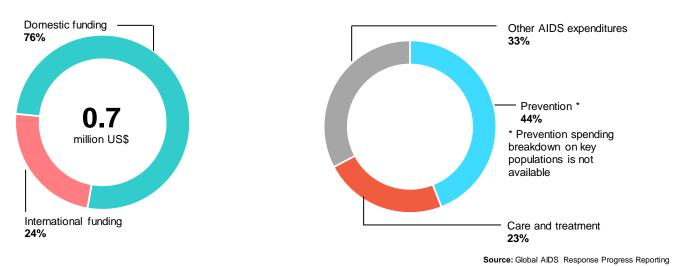
AIDS financing, 2016





Source: Global AIDS Monitoring 2023 and UNAIDS 2023 HIV Estimates

n/a



## Stigma index

Percent of PLHIV respondents who avoided going to a local clinic when needed because of HIV status

