

NEWLY DIAGNOSED HIV CASES

In March 2019, there were 1,172 newly confirmed HIV- Table 1: Summary of HIV diagnoses and deaths positive individuals reported to the HIV/AIDS & ART Registry of the Philippines (HARP). Eighteen percent (215) had clinical manifestations of advanced HIV infection (WHO clinical stage 3 or 4) at the time of diagnosis [Table 1].

Ninety-four percent (1,106) of the newly diagnosed were male. The median age was 27 years old (age range: 3 - 71 years old). Half of the cases (50%, 591) were 25-34 years old and 31% (359) were 15-24 years old at the time of testing.

Almost a third (30%, 348) were from the National Capital Region (NCR). Region 4A (15%, 171), Region 3 (12%, 140), Region 11 (12%, 140), and Region 6 (7%, 79) comprised the top five regions with the most number of newly diagnosed cases for the month, together accounting for 76% of the total [Figure 2].

Sexual contact remained as the predominant mode of transmission (98%, 1,148). Among the newly diagnosed, 61% (712) reported transmission through male to male sex, 24% (282) through sex with both males and females, and 13% (154) were through male to female sex. Other modes of transmission were sharing of infected needles (1%, 11) and mother-to-child transmission (<1%, 4). There were nine cases that had no data on mode of transmission.

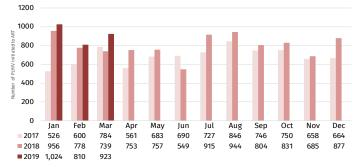
Among the newly diagnosed females this month, seven were pregnant at the time of diagnosis. Three cases were from NCR and Region 4A and one case was from Region 6.

Anti-retroviral Treatment (ART)

In March 2019, there were 923 patients who were initiated on ART. The median CD4 of these patients upon enrollment was 175 cells/mm³ [Figure 3].

A total of 36,320 people living with HIV (PLHIV) were presently on ART as of March 2019. Most of whom were males (97%). The age of reported cases ranged from 10 months to 80 years (median: 31 years old). Ninety-five percent were on first line regimen, 4% were on second line, and 1% were on other line of regimen.

Fig. 3: Number of ART initiation per month, 2017-2019



The total figure reflected on this section are the number of HIV positive adult and pediatric patients currently enrolled and accessing Antiretroviral (ARV) medication in 112 treatment hubs and primary HIV care treatment facilities that had reported in the HARP. This report did not include patients who have previously taken ARV but have died, left the country, have been lost to follow-up and/or opted not to take ARV. Lost to follow-up is considered once a preson have failed to visit a treatment facility more than 3 months after the expected date of ARV refill.

Note: Due to reporting delay, February 2019 data with updated outcome was used for Marikina SHC for this reporting period.

Demographic Data	Mar 2019	Jan-Mar 2019	Jan 2014- Mar 2019	Jan 1984- Mar 2019
Total reported cases	1,172	3,434	48,987	65,463
With advanced infection a	215	564	6,160	7,662
Male	1,106	3,264	46,729	61,345 ^b
Female	66	170	2,258	4, 107 ^b
Age range	3-71	1-72	1 mo-82	1 mo-82 ^c
Median age	27	27	28	28
Age groups: <15 y/o	4	10	124	189°
15-24 y/o	359	1,051	14,407	18,591°
25-34 y/o	591	1,733	25,256	33,377 ^c
35-49 y/o	186	548	8,084	11,532°
50 y/o & above	32	92	1,116	1,701 ^c
Pregnant	7	18	283	311
Reported deaths ^d	11	92	2,326	3,146

¹ WHO clinical stage 3 or 4

Fig. 1: Number of newly diagnosed cases per month, 2017-2019

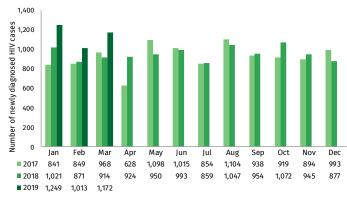


Fig. 2: Proportion by region of residence among newly diagnosed cases, March 2019

n	osea ca	ises,	March 2019
	Region NCR	% 30%	
	4A	15%	
	3	12%	CAR 5
	11	12%	
	6	7%	3
	7	5%	5-
	12	5%	44
	1	2%	
	5	2%	
	10	2%	6
	2	2%	
	4B	2%	CARAGA
	9	1%	10
	CARAGA	1%	9, 11
	8	1%	12
	CAR	1%	ARMM
	ARMM	<1%	

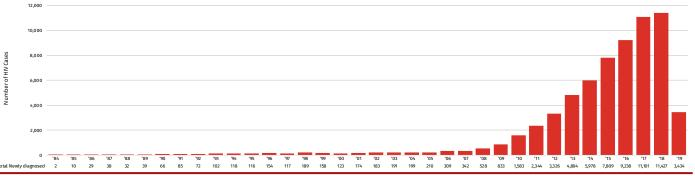
^b No data on sex for 11 cases No data on age for 73 cases

d Reported deaths due to any cause and not necessarily AIDS related

HIV/AIDS EPIDEMIC TRENDS IN THE PHILIPPINES (January 1984 - March 2019)

The first case of HIV infection in the Philippines was reported in 1984. Since then, there have been 65,463 confirmed HIV cases reported to the HARP. Ninety-four percent (61,345) of those diagnosed were male and 6% (4,107) were female; there were no data on sex for 11 cases. At the time of diagnosis, more than half (51%, 33,377)were 25-34 years old while 18,591(28%) were youth 15-24 years old. The median age of diagnosis was 28 years old (age range: 1 month - 82 years); there were no data on age for 73 cases. Seventy-five percent (48,987) of the total diagnosed cases in the Philippines were reported from January 2014 to March 2019. Twelve percent (7,662) of all reported cases had clinical manifestations of advanced infection at the time of reporting (WHO clinical stage 3 & 4) [Table 1].

Fig. 4: Number of HIV cases reported in the Philippines by year, Jan 1984 to Mar 2019 (N=65,463)



Age and Sex

In the early years of the epidemic (1984-1990), 62% (133 of 216 cases) of those diagnosed were female. However, since 1991 the proportion of diagnosed males has been greater than that of females each year. From 1991 to present, males comprised 94% (61,262) of the 65,236° diagnosed cases in the Philippines. In addition, from January 2018 to March 2019, three percent (432) of 14,092 diagnosed people who were assigned male at birth reported their self-identity as female (transgender women b).

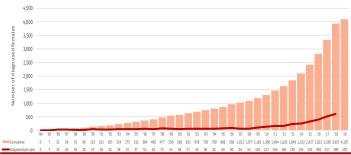
The number of diagnosed HIV infections among females has also been increasing [Figure 5]. The number of diagnosed females from January to March 2019 (170) had

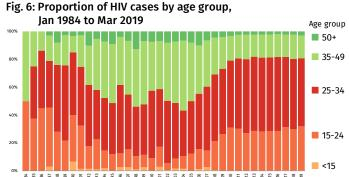
tripled in number compared to the diagnosed cases (56) in same period of 2014, five years prior. Ninety-three percent (3,800) of all female cases since 1984 were in the reproductive age group (15-49 years old) at the time of diagnosis.

The predominant age group among those diagnosed has shifted to 25-34 years old starting 2006 from 35-49 years old in 2001 to 2005 [Figure 6]. Further, the proportion of HIV positive cases in the 15-24 year age group nearly doubled in the past ten years, from 17% in 2000 to 2009 to 29% in 2010 to 2019.

^aNo data on sex for 11 cases ^bData on transgender identity was captured in HARP starting January 2018.

Fig. 5: Number of diagnosed females per year, Jan 1984 to Mar 2019 (N=4,107)





Geographic distribution

From January 1984 to March 2019, the regions with the Table 2: Number of HIV cases diagnosed by region most number of reported cases were NCR with 25,496 (39%) cases, Region 4A with 9,789 (15%) cases, Region 3 with 6,079 (9%) cases, Region 7 with 5,835 (9%) cases, and Region 11 with 3,700 (6%) cases. Twenty percent (13,426) of the cases came from the rest of the country while 1,138 (2%) did not report region of residence [Table

Of the 4,107 females reported with HIV, 1,072 (26%) were from NCR, 636 (15%) were from Region 3, 506 (13%) were from Region 7, 461 (11%) were from Region 4A and 1,129 (28%) were from other regions; while 303 (7%) had no reported data on region of residence.

The regions with the most number of Overseas Filipino Workers (OFW) reported to HARP were from NCR with 2,110 (32%) cases, Region 4A with 1,139 (17%) cases, and Region 3 with 761 (12%) cases.

Region	Mar 2019 (N=1,172)	Jan-Mar 2019 (N=3,434)	Jan 2014 - Mar 2019 (N=48,987) ^a	Jan 1984 - Mar 2019 (N=65,463) ^b
NCR	348 (30%)	1,078 (31%)	17,896 (36%)	25,496 (39%)
4A	171 (15%)	570 (17%)	7,796 (16%)	9,789 (15%)
3	140 (12%)	376 (11%)	4,810 (10%)	6,079 (9%)
7	62 (5%)	249 (7%)	4,427 (9%)	5,835 (9%)
11	140 (12%)	206 (6%)	2,777 (6%)	3,700 (6%)
Rest of the country	311 (26%)	955 (28%)	11,273 (23%)	13,426 (20%)

^a No data on region of residence for 8 (<1%) cases

b No data on region of residence for 1,138 (2%) cases

Modes of transmission

From January 1984 to March 2019, sexual contact among males who have sex with males [MSM] (85%, 52,004) was the predominant mode of transmission among males, followed by male-female sex (11%, 6,715), and sharing of infected needles (3%, 2,066). More than half of MSM (53%, 27,391) were 25-34 years old at the time of testing, and 31% (15,962) were 15-24 years old. Among diagnosed females, male-female sex was the most common mode of transmission (92%, 3,793) followed by sharing of infected needles (3%, 128) [Table 3].

A total of 167 children (less than 10 years old*), eight adolescents (10-19 years old*), and one adult foreigner (22 years old*) were reported to have acquired HIV through mother-to-child transmission.

From 1984 to 2006, the predominant mode of transmission was male-female sex. From 2007, the trend shifted to sexual contact among MSM as the predominant mode of transmission and has remained as such to the present. From January 2014 to March 2019, 83% (40,765) out of the total (48,987) diagnosed cases were among MSM.

From 1984 to 2009, transmission through sharing of infected needles were less than one percent of the total cases reported. The proportion of HIV cases among people who inject drugs (PWID) increased sharply in 2010, at 9% (147) of the total cases reported that year. Further, the proportion of new cases among PWID decreased to <6% of the total cases in the succeeding years (2011-present).

Table 3: Modes of HIV transmission

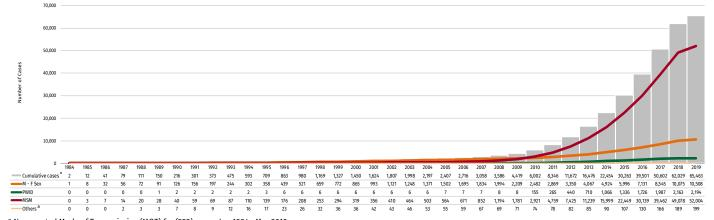
Mode of Transmission		Mar 2 (N=1,		Jan-Mar 2019 (N=3,434)		Jan 2014- Mar 2019 (N=48,987)		Jan 1984- Mar 2019 (N=65,463) ^b	
		Ma	Fa	М	F	М	F	М	F
Sexua	al contact	1,084	64	3,200	159	45,083	2,123	58,719	3,793
	Male-female sex	90	64	274	159	4,318	2,123	6,715	3,793
	Male-male sex	712	-	2,095	-	26,658	-	33,514	-
	Sex w/ males & females ^c	282	-	831	-	14,107	-	18,490	-
Blood	l/blood icts	0	0	0	0	0	0	5	15
Shari infect	ng of ted needles	11	0	29	2	1,412	72	2,066	128
Needlestick injury		0	0	0	0	0	0	2	1
Mother to child		3	1	5	5	62	52	94	82
No data		8	1	30	4	172	11	459	88

a Sex at birth: M= Male, F = Female

Regional patterns vary across the modes of transmission. Forty-two percent of ever diagnosed males who have sex with males were from NCR; almost all (99%) reported cases among people who inject drugs were from Region 7; and 32% of females who engaged in transactional sex were from Region 3.

* Based on the age at the time of diagnosis

Fig. 7: Cumulative number of diagnosed per year by mode of transmission, Jan 1984 to Mar 2019 (N=65,463)



 ^a No reported Mode of Transmission (MOT) for (558) cases, Jan 1984—Mar 2019
^b Others include the following MOT: needle prick injury, blood/blood products, and mother-to-child transmission Note: Cumulative HIV cases include reported death

SPECIFIC POPULATIONS

Youth (15-24 years old)

In March 2019, 359 (31%) cases were among youth 15-24 years old; 95% were male. Almost all (99%, 358) were infected through sexual contact (29 male-female sex, 236 male-male sex, 93 sex with both males & females.) One (1%) had no data on mode of transmission.

From January 1984 to March 2019, 18,591 (28%) of the reported cases were 15-24 years old. Ninety-seven percent (17,999) were infected through sexual contact (2,037 male-female sex, 10,678 male-male sex, 5,284 sex with both males & females*), 474 (2%) were infected through sharing of needles, one (<1%) was infected through mother-to-child transmission and 117 (1%) had no data on mode of transmission. Seventy-seven percent (14,407 out of 18,591) of all those 15-24 years old at the time of testing were diagnosed from January 2014 to March 2019. From 1984 to 2002, 71% (179) of the cases among the youth were females. However, in 2003, there was an equal number (7) of males and females reported. Since then, the trend has shifted to male predominance.

^b No data on MOT and sex for 11 cases

^c Among males only

^{*} Among males only

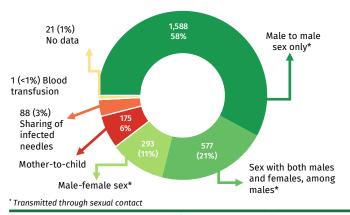
Children (<10 yo) & Adolescents (10-19)

In March 2019, there were 49 newly diagnosed adolescents 10-19 years old at the time of diagnosis. Further, 11 cases were 15-17 years old and 38 cases were 18-19 years old. All were infected through sexual contact (5 male-female sex, 37 male-male sex, and 7 had sex with both males & females^a). In addition, there were four diagnosed cases less than 10 years old and all were infected through mother-tochild transmission.

Four percent (2,743) of all diagnosed cases from January 1984 to March 2019 were 19 years old and younger at the time of diagnosis. Of these, 170 (6%) were children less than 10 years old. Among them 167 were infected through mother-to-child transmission; one through transfusion; and two had no data on mode of transmission. Ninety-four percent (2,573 out of 2,743) were adolescents 10 to 19 years old. Further, 19 were 10-14 years old, 339 were 15-17 years old and 2,215 were from 18-19 age group. Ninety-six percent of the adolescents were infected through sexual contact (293 male-female sex, 1,588 malemale sex, and 577 sex with both males & females^a), 88 (3%) were infected through sharing of infected needles, 8 (<1%) through mother-to-child transmission, and 19 (1%) had no data on the mode of transmission.

Fig. 8: Modes of transmission among children and adolescents, Jan 1984 to Mar 2019 (N=2,743)

^a Among males only

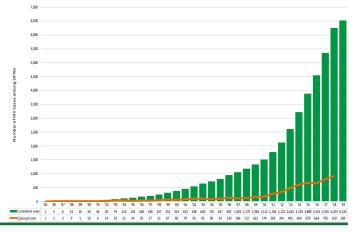


Overseas Filipino Workers (OFW)

Ninety-one Filipinos who worked overseas within the past five years, whether on land or at sea, were diagnosed in March 2019. They comprised 8% of the total newly diagnosed cases for the month. Among them, ninety percent (82) were male. All were infected through sexual contact (22 male-female sex, 44 male-male sex, and 25 sex with both males and females^a). The ages of male OFWs ranged from 19 to 51 years (median: 33 years). Almost half (49%) of the males belonged to the 25-34 year age group. Among the nine female OFWs diagnosed in March 2019, six cases were from age groups 25-34 years old, one case was 35-49 years old and two cases were older than 50 years. The age range among diagnosed female OFWs were 26 to 52 years (median: 32 vears).

From January 1984 to March 2019, ten percent (6,524) of the total cases were OFWs (Figure 9). Of these, 5,635 (86%) were male. Majority (72%) of the transmission among male OFW cases were through sexual contact among MSM (2,372 male-male sex and 1,699 sex with both males and females^a). The ages of male OFWs ranged from 16 to 80 years (median: 32 years). Among female OFWs, ages ranged from 20 to 73 years (median: 34 vears old).

Fig. 9: Number of reported OFW diagnosed with HIV, Jan 1984 to Mar 2019 (N=6,524)



People who engage in transactional sex

People who engage in transactional sex are those who Table 4: Age and sex of people diagnosed with HIV who reported that they either pay for sex, regularly accept payment for sex, or do both. Reporting of transactional sex was included in the HARP starting December 2012.

In March 2019, 14% (160) of the newly diagnosed engaged in transactional sex [Table 4]. Ninety-eight percent (156) were male and aged from 17 to 62 years old (median: 30 years). Forty-nine percent (77) of the males reported paying for sex only, 36% (56) reported accepting payment for sex only and 15% (23) engaged in both. Also, among the four female cases who engaged in transactional sex, seventy-five percent (3) were reported to have accepted payment for sex and one had engaged in both.

A total of 6,482 cases reported to HARP from December 2012 to March 2019 were people who engaged in transactional sex. Ninety-six percent (6,223) were male and 4% (259) were female. There were 3,471 (54%) who paid for sex, 2,034 (31%) who accepted payment for sex, and 977 (15%) who engaged in both [Table 4].

engaged in transactional sex

Type of Transactional Sex	Mar 2019 (N=160)	Jan-Mar 2019 (N=415)	Dec 2012-Mar 2019 (N=6,482)
Accepted payment for sex only:	59 (37%)	130 (31%)	2,034 (31%)
Male	56	120	1,877
Female	3	10	157
Age Range (Median)	17-45 (27)	17-55 (26)	12-68 (26)
Paid for sex only:	77 (48%)	226 (55%)	3,471 (54%)
Male	77	226	3,450
Female	0	0	21
Age Range (Median)	19-62 (32)	18-72 (32)	14-79 (31)
Engaged in both:	24 (15%)	59 (14%)	977 (15%)
Male	23	58	896
Female	1	1	81
Age Range (Median)	20-45 (27)	18-52 (28)	15-62 (28)

^a Among males only

Pregnant women living with HIV

Reporting of pregnancy status at the time of testing was included in the HARP from the year 2011.

In March 2019, seven pregnant women were newly diagnosed with HIV. Three cases were from NCR and Region 4A and one case was from Region 6. The age of diagnosis ranged from 19 to 40 (median age: 24).

Since 2011, a total of 311 diagnosed pregnant cases were reported. More than half (56%, 173) were 15-24 years old at the time of diagnosis, and 37% (116) were 25-34 years old [Figure 10]. The regions with highest number of diagnosed pregnant cases with HIV were NCR (49%), Region 7 (23%), Region 4A (10%), and Region 3 (6%).

Fig. 10: Number of HIV positive women who were pregnant at the time of diagnosis by age group, Jan 2011 to Mar 2019 (N=311)



DEATHS AMONG PEOPLE WITH HIV

In March 2019, there were 11^a reported deaths due to any cause among people with HIV, and all were males [Table 5]. Five cases (45%) were 25-34 years old at the time of death and six cases (55%) were 35-49 years. Majority of the cases were reported to have acquired the infection through sexual contact: 1 through male-female sex, 5 through male-male sex, and 3 through males who have sex with both males and females. There were two reported deaths infected through sharing of needles.

A total of 3,146 deaths were reported from January 1984 to March 2019 and 91% (2,851) of whom were male. Twenty-three (1%) were less than 15 years old at the time of death, 474 (15%) were 15-24 years old, 1,561 (50%) were 25-34 years old, 877 (28%) were 35-49 years old, and 209 (6%) were 50 years and older [Table 5]^b.

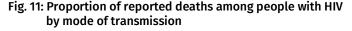
Sexual contact (96%) was the most common mode of HIV transmission among reported deaths (678 through malefemale sex, 1,489 through male-male sex, 858 through males who have sex with both males and females). Other modes of transmission of reported deaths were sharing of infected needles (61), mother-to-child transmission (22), and blood transfusion (9) [Figure 11]^c.

Table 5: Demographic data of reported deaths among people with HIV

Demographic Data	Mar 2019	Jan-Mar 2019	Jan 1984 – Mar 2019
Total reported deaths	11ª	92	3,146
Male	11	87	2,851
Female	0	5	295
Age group: <15 y/o	0	0	23 ^b
15-24 y/o	0	8	474 ^b
25-34 y/o	5	55	1,561 ^b
35-49 y/o	6	25	877 ^b
50 y/o & above	0	4	209 ^b

^a Based on the date reported; the actual date of death may not necessarily fall in this reporting month

No data available on age for 2 cases





National HIV/AIDS & STI Surveillance and Strategic Information Unit (NHSSS)

Epidemiology Bureau. Department of Health, 2/F Bldg. 19, San Lazaro Compound, Sta. Cruz, Manila 1003 Philippines

Tel: +632 651-7800 local 2926, 2952 Fax: +632 495-0513 Email: hivepicenter@gmail.com Website: http://www.doh.gov.ph



HIV/AIDS & ART Registry of the Philippines (HARP) Report **Editorial Team**

Richard L. Lepardo, RN nze Joy R. Maranan, RMT ne M. Velayo, RN Surveillance Officer Assistant Surveillance Officer with Kaye D. Castañeda, RN e R. Berniejo, MD ce Officer RN. MGM-ESP relino , MD, MPH, PHSAE rge, Epidemiology Bureau

HIV/AIDS & ART Registry of the Philippines (HARP)

The HIV/AIDS & ART Registry of the Philippines (HARP) is the official record of total number of diagnoses (laboratory-confirmed) and deaths among people with HIV in the Philippines. All individuals in the registry are confirmed by the San Lazaro Hospital STD/AIDS Cooperative Central Laboratory (SACCL) which is the National Reference Laboratory (NRL) of the Department of Health (DOH) for HIV/ AIDS. Mandatory HIV testing is unlawful in the Philippines (Republic

The process of reporting to the HARP is as follows: All blood samples from accredited HIV testing facilities that were screened HIV reactive are sent to SACCL for confirmation by Western Blot. Confirmed HIV positive individuals were reported to the DOH-Epidemiology Bureau (EB) and recorded to HARP.

HARP is a passive surveillance system. Except for HIV confirmation by the NRL, all other data submitted to the HARP are secondary and cannot be verified. Hence, HARP cannot determine if an individual's reported place of residence is where the person got infected, or where the person lived after being infected, or where the person is presently living. This limitation has major implications on data interpretation. Readers are advised to interpret the data with caution and consider other sources of information before arriving at

^a Based on the date reported; the actual date of death may not necessarily fall in this reporting month

^b No data available on age for 2 cases

^c No data available on mode of transmission for 29 cases



HIV/AIDS & ART REGISTRY OF THE PHILIPPINES

DOH Designated HIV Treatment Hubs & Primary HIV Care Facilities*

Treatment Hubs (outpatient and inpatient care & treatment)

	Name of Facility	Address	Contact numbers
	Ilocos Sur Provincial Hospital - Gabriela Silang	Quirino Blvd., Tamag Vigan Ilocos Sur	09272957363 / 09175641530
1	Ilocos Training and Regional Medical Center	Parian, San Fernando City, La Union	(072) 607-6418/ (072) 607-9912
•	Mariano Marcos Memorial Hospital and Medical Center	Barangay 6 San Julian, Batac, Ilocos Norte	(077) 600-8000
	Region 1 Medical Center (PINAS - Unit)	Arellano St. Dagupan City, Pangasinan 2400	(075) 515-8916/ 515-3030
2	Cagayan Valley Medical Center	Dalan na Pagayaya, Carig Sur, Tuguegarao, Cagayan	(078) 304-1410 / (078) 304-1810
2	Veterans Regional Hospital	Magsaysay, Bayombong, Nueva Vizcaya	(078) 805-3561 loc. 1225
	Allied Care Experts Medical Center (EmbrACE Unit) - Baliwag	Pinagbarilan, Baliuag, Bulacan	0933-873-7688 / (044) 816-1000 Loc 204
	Apalit Doctors Hospital, Incorporated (ADHope Unit)	Gonzales Ave, San Juan, Apalit, Pampanga	09362724170/ 09432880323
	Bataan General Hospital (Bataan HAVEN)	Manahan St., Tenejero, Balanga City, Bataan	(047) 237-1274/ (047) 237-1275 loc. 103/ 0999884452
	Bulacan Medical Center (Luntiang Silong)	3rd Flr Pay 3 - Rm 301 Mojon, City of Malolos, Bulacan	09234051309 / 09155214322
	Dr. Paulino J. Garcia Memorial Research and Medical Center	Starti ray 5 Kiii 50 r Mojon, city of Matotos, Batacan	07234031307 07133214322
	(Sanctuario De Paulino)	Mabini St., Cabanatuan City, Nueva Ecija	(044)463-8888 loc. 181 / 09177736638/ 09175716869
3	Jose B. Lingad Memorial Regional Hospital (Bahay LInGAD)	Brgy. San Dolores, San Fernando, Pampanga	(045) 435-6801 / 09336215028
	James L. Gordon Memorial Hospital (L.E.A.D. Shelter)	#1 Perimeter Rd., New Asinan, Olongapo City	(047) 602-4052/ 09988627015
	•	Maharlika Highway, Daan Sarile, Cabanatuan City, Nueva	(044) 463-7845 to 49 loc. 2073/ 09322128175/
	Premiere Medical Center (TAHANAN sa Premiere)	Ecija	09052944300/ 095968173441
		Zambales Medical Society Building (beside Eye Center	
	President Ramon Magsaysay Memorial Hospital (Balin Kalinga)	Clinic) Palanginan, Iba Zambales	09153966014/ 09192442299
	Tarlac Provincial Hospital (TPH Cares)	San Vicente, Tarlac City	(045) 491-8970 loc. 247
	Batangas Medical Center (BATMC Wellness Zone)	Kumintang Ibaba, Batangas City	(043) 723-0165
	Calamba Doctors Hospital (Plus Life Center)	San Cristobal Bridge, Calamba, Laguna	(049) 545 7371
	General Emilio Aguinaldo Memorial Hospital	Brgy Luciano Trece Martires Cavite	(046) 6860856
4A	Laguna Medical Center (LMC HACT Clinic)	J. De Leon St, Santa Cruz, Laguna	(049) 543-3351 / 09178465901
		Canlalay Bridge, Biñan, Laguna	(049) 511-4119
	Ospital ng Biñan (ONB HIV Treatment Hub)		
	Quezon Medical Center (Live Positive Wellness Center)	Brgy XI, Quezon Avenue, Lucena, Quezon Province	(042) 717-6323 loc. 342
	Ospital ng Palawan (Red Top Center)	220 Malvar St. Puerto Princesa City	(048) 434-6864 / (048) 434-2148
4B	Occidental Mindoro Provincial Hospital (ARUGA Clinic)	Paluan Road, Mamburao, Occidental Mindoro	(043) 711-1116
	Oriental Mindoro Provincial Hospital (Purple Rain Clinic)	Sta. Isabel, Calapan City, Oriental Mindoro	09164691469
5	Bicol Regional Training and Teaching Hospital	Rizal St., Legazpi City	(052) 483-0017 loc. 4227
3	Bicol Medical Center	BMC Road, Naga, Camarines Sur	(054) 811-7800
	Angel Salazar Memorial General Hospital	Tobias A. Fornier St, San Jose de Buenavista, Antique	(036) 540 7133
	Corazon Locsin Montelibano Memorial Regional Hospital	2nd flr. OPD Bldg. Lacson St. cor Burgos, Bacolod City	(034) 707-2280
6	Dr. Rafael Tumbokon Memorial Hospital	Mabini St., Kalibo, Aklan	(036) 268-6299
-	The Medical City - Iloilo (i-REACT Clinic Iloilo)	Locsin St., Molo, Iloilo City	(033) 500-1000
	Western Visayas Medical Center	Q. Abeto St., Mandurriao, Iloilo City	(033) 321-1631
	Cebu Provincial Hospital - Balamban	Pilapil Street, Balamban, Cebu	09275372900
	Cebu Provincial Hospital - Carcar	Baracca St. Pob. 2 Carcar City, Cebu	(032) 4878334
	· · · · · · · · · · · · · · · · · · ·		
	Chong Hua Hospital - Mandaue (ART Club 802)	Int'l Mantawi Drive. Rec. Area, Bgy. Subangdaku, Mandaue	(032) 233-8000 loc. 8880
	Eversley Childs Sanitarium and General Hospital	Upper Jagobiao Rd, Mandaue City, Cebu	(032) 346 2468
7	Gov. Celestino Gallares Memorial Hospital	M. Parras St., Tagbilaran City	(038) 411-4868
	Negros Oriental Provincial Hospital	Real St., Dumaguete City, Negros Oriental	(6335) 225-0950/225-0949
	Talisay District Hospital	San Isidro, Dakbayan sa Talisay	(032) 273 3226
	Vicente Sotto Memorial Medical Center	B. Rodriguez St., Cebu City	(032) 254-4155 / (032) 253-9891 to 96 loc. 102
	Visayas Community Medical Center (Balay Malingkawasnon)	Osmeña Blvd., Cebu City	(032) 253 1901
	Biliran Provincial Health Office (Reproductive Health Clinic)	Naval, Biliran	(053) 561-5983
	Eastern Samar Provincial Hospital	Borongan, Eastern Samar	(055) 560-9869
_	Eastern Visayas Regional Medical Center	Magsaysay Blvd., Tacloban City	(053) 321-3121 / (053) 321-3363
8	Felipe Abrigo Memorial Hospital	Hillsview, Guiuan, Eastern Samar	(055) 271-2180
	Hilongos District Hospital	CV Alcuiwo St., Hilongos, Leyte	(053) 336-2102
	Northern Samar Provincial Hospital	Catarman, Northern Samar	(055) 500-9770
	Corazon C. Aquino Memorial Hospital	Basong Dipolog, Zamboanga del Norte	(065) 212-5555
9	Margosatubig Regional Hospital	F. Nightingale St, Margosatubig, 7035 ZDS	09177001500/ 09452954381
9			
	Zamboanga City Medical Center	Dr. Evangelista St., Sta. Catalina, Zamboanga City	(062) 991-2934
10	Mayor Hilarion A. Ramiro Sr. Regional and Teaching Hospital	Bacolod , 7200 Ozamis City , Misamis Occidental	(088) 521 0022
	Northern Mindanao Medical Center	Provincial Capitol Compound, Cagayan de Oro City	(082) 856-4147
	Davao Doctors Hospital (ARTU)	118 E Quirino Avenue, Poblacion District, Davao City	(082) 222 8000
11	Davao Regional Medical Center (RED STAR Clinic)	Apokon, Tagum City, Davao del Norte	(084) 400-3347 / 09239598931
	Southern Philippines Medical Center	J. P. Laurel St., Bajada, Davao City	(082) 227-2731 loc. 5140 / (082) 321-7061
12	South Cotabato Provincial Hospital (IPHO-SCPH HACT Clinic)	Aguinaldo St., Koronadal City, South Cotabato	(083) 228-4571
CAR	Baguio General Hospital and Medical Center	Governor Pack Road., Baguio City	(074) 442-4216 loc. 381 / 09155816480
	Adela Serra Ty Memorial Medical Center (SDS Wellness Ctr.)	Capitol Hills, Telaje, Tandag, Surigao del Sur	(086) 211-4306
	Butuan Medical Center (Pallative and Wellness Care Center)	Km 5 Baan, Butuan City	09173208799
CARAGA	CARAGA Regional Hospital (OP Wellness Center)	Rizal St. National Road, Surigao City	(086) 826-0568 / 09173068186
	Democrito O. Plaza Memorial Hospital (Heart Room)	P2, Patin-ay, Prosperidad, Agusan del Sur	09274698162
	·		
	Asian Hospital and Medical Center	2205 Civic Drive, Filinvest City, Alabang	(02) 771 9000 loc 8154/ 09989641964
	Dr. Jose N. Rodriguez Memorial Hospital	St. Joseph Avenue, Tala Caloocan	09209824758/ 09253547547
	Makati Medical Center (Center for Tropical & Travel Medicine)	#2 Amorsolo St., Legaspi Village, Makati City	(02) 888-8999 loc. 2134 (CTTM) / 09178014314
	Manila Doctors Hospital	667 United Nations Avenue, Ermita Manila	(02) 558-0888 loc. 4480
	Mary Johnston Hospital	1221 Juan Nolasco Street, Tondo Manila	(02) 245-4021 loc 385/412
	Philippine General Hospital (SAGIP - Unit)	Taft Ave., Manila	(02) 554-8400 loc. 3249
NCR	Quezon City General Hospital	Seminary Road, EDSA	(02) 863-0800
	Research Institute for Tropical Medicine	Filinvest Corporate City, Alabang, Muntinlupa City	(02) 807-2628 loc. 332
	Rizal Medical Center	Pasig Blvd, Pasig City	09361944238/ 0932601 9341
	San Lazaro Hospital (H4 OPD Clinic)	Quiricada St., Sta. Cruz, Manila	(02) 310-3128
	St. Luke's Medical Center - Global City (Room 1276)	Rizal Drive cor. 32nd & 5th Ave., Taguig City	(02) 789-7700
	Sta. Ana Hospital	New Panaderos St., Sta. Ana, Manila	(02) 516-6790
	The Medical City - Ortigas (i-REACT Clinic Pasig)	Ortigas Ave., Pasig City	(02) 988-1000 loc. 6765

^{*} As per DOH Department Memorandum No. 2018-0400



HIV/AIDS & ART REGISTRY OF THE PHILIPPINES

DOH Designated HIV Treatment Hubs & Primary HIV Care Facilities*

Primary HIV Care Facilities (outpatient care & treatment)

Region	Name of Facility	Address	Contact Information
1	Lacasandile Medical Clinic and Diagnostic Center	Bgy. Lacong National Highway, Tagudin Ilocos Sur	09062518009
2	Santiago City Health Office	Santiago-Tuguegarao Road, San Andres, Santiago, 3311	(078) 305 2775
	Angeles City Reproductive Health and Wellness Center and Primary HIV Care Clinic (Bale Angeleño)	C. Surla St., Balibago, Angeles City	09260726899/ 09325479455
	Dr. Paulino J. Garcia Memorial Research and Medical Center - Talavera Extension Hospital (Talevera's Hope)	Maestrang Kikay District, Talavera, Nueva Ecija	(044) 806-2276/ 09358124776 09218881119
	Guiguinto RHU II Primary Care Clinic Center (Gintong Kanlungan)	2nd Flr, RHU II, Green Estate Subdivision, Guiguinto, Bulacan	(044)760-3450/ 09325478488 09260726900
	Guimba Community Hospital (Balay Ti Namnama)	L. de Ocampo St. Saranay District, Guimba, Nueva Ecija	(044) 951-0485
	Jose C. Payumo Jr. Memorial Hospital (HEARTH Unit)	Tala St. San Ramon, Dinalupihan, Bataan 2110	09295852241/ 09156008004
3	Mabalacat RHU II (Lingap Balacat)	Brgy. Dau, Mabalacat City Pampanga	09991067475 / 09260726596
	Maria Aurora Community Hospital	Saturno St., Brgy. 01, Maria Aurora, Aurora	09219112727
	Meycauayan City Primary HIV Care Clinic	Peso St., St. Michael Homes, Pandayan, Meycauayan, Bulacan	09272324119/ 09232982649
	Ospital ng Lungsod ng San Jose del Monte (Villa Esperanza)	Sapang Palay, San Jose Del Monte, Bulacan	09236335634
	RE De Jesus Multi-Specialty Clinic and Diagnostic Center (The Green Clinic)	Brgy. Caypombo (Back of LBC Caypombo), Sta.Maria, Bulacan	(044) 815-3145/ 0936804004
	RHU 1 Marilao Bulacan (Kanaryong Silungan)	2nd Floor, RHU 1, Northbound NLEX Road, Marilao, Bulacan	09256070888
	San Marcelino District Hospital Shelter of Holistic and Positive Embrace (HoPE)	1st/F Admin Bldg, Ntl. Rd. Sto. Domingo, San Marcelino, Zambales	09398630806
	Antipolo Social Hygiene Clinic	M. Santos St., Brgy. San Roque, Antipolo City	(02) 696-4097
	Bacoor Social Hygiene Clinic	Floraville Subdivision, Panapaan 1, Bacoor City	09086144183
	Cainta Reproductive Wellness - Socila Hygiene Clinic	Municipal Cmpd A. Bonifacio Ave. Brgy. Sto. Domingo, Cainta	(02) 696 2607
4A	Dasmariñas City Health Office I (SHC)	Zone 2, Manggubat St., City Health Office I, Dasmariñas, Cavite	(046) 416-0279
	Imus Social Hygiene Clinic	Medicion 1C, Velarde Subdivision, Imus	(046) 434-4057/ 09267013539 09258787158
	Rodriguez Municipal Health Office	J.P Rizal St. Baliote Rodriguez Rizal	09095681514
	San Pablo Social Hygiene Clinic	City Governance Bldg, Apolinario Mabini Ext, Barangay 5A, San Pablo City	(049) 562 8116/ (049) 562 78
6	Family Planning Organization of the Philippines - Community Health Care Birthing Center and Laboratory	Dulalia Bldg., Brgy. Maria Clara Iloilo City	09175170111
	Cebu Social Hygiene Clinic	General Maxilom Avenue Extension, Carreta, Cebu City	(032) 233-0987/ 09255591663
7	Danao City Social Hygiene Clinic (Get Well Resource Center)	Danao City Hall, F. Ralota St., Poblacion	09176326694/ 09330266694
	Mandaue City Social Hygiene Clinic	Mandaue City Health Office, F.B. Kabahog St. Centro Mandaue City	(032) 268-2489/ 0928507740
	Talisay City SHC	Multi Purpose Bldg, Brgy. Poblacion, Talisay City	(032) 4915567/ (032)2734704
8	Ormoc City Health Office	CHO Aunubing Street, Barangay Cogon, Ormoc City, Leyte	09171126000
10	HIV/AIDS Primary Care Services Integration of Maramag	Dionisio Micayabas St. Maramag Bukidnon	09177025990
11	Davao Reproductive Health and Wellness Center	Emilio Jacinto St., Poblacion District, Davao City, Davao del Sur	(082) 222-4187
12	General Santos City Social Hygiene Clinic	City Health Office, Fernandez St., Lagao, General Santos City	(083) 302-8115
	Batasan Hills Super Health Center (SHC)	#1 IBP Road, Batasan Hills, Quezon City	09322959752/ 09232790558
	Klinika Bernardo	Ermin Garcia St., Brgy. Pinagkaisahan, Quezon City	(02) 9324033412
	Klinika Novaliches	2nd flr. Bautista Building, 8 Dona Isaura, Novaliches, Quezon City	09985734877
	Klinika Project 7	39 Bansalangin St., Veterans Village, Project 7, Quezon City	09178561158
	Las Piñas Social Hygiene Clinic	Barrio Hall, Alabang-Zapote Road, Almansa, Las Piñas City	(02) 800-6406
	Love Yourself - Anglo Clinic	3rd floor, Anglo Bldg. Shaw Blvd, Mandaluyong	09278926611
	Malabon City Social Hygiene Clinic	PBM Cpd. Dagat-dagatan cor. Maya-maya St. Lungos Malabon	(02) 373-3431
	Mandaluyong Social Hygiene Clinic	20 M. Lerma St. cor. Vicencio St, Mandaluyong City	(02) 546-7799
NCR	Manila Social Hygiene Clinic	208 Quiricada St., Sta. Cruz, Manila	(02) 711-6942
	Marikina City Satellite Treatment Hub	Marikina Healthy City Center, Shoe Ave., Sto. Niño, Marikina City	(02) 948-8925 / 09175631722
	Parañaque City Social Hygiene Clinic	3rd Floor Paranaque City Hall, San Antonio Valley 1, San Antonio, Sucat	(02) 826 8229/ (02) 826 8219
	Pasay City Social Hygiene Clinic	2nd Flr. Doña Elvira Lagrosa Health Center, FB Harrison Pasay	(02) 809-3671
	Pasig City Treatment Hub (PATH)	CHAMP Bldg, Caruncho Ave, Pasig City	(02) 798-2572
	Project 7 Social Hygiene Clinic	39 Bansalangin St., Veterans Village, Project 7, Quezon City	09204227596/ 09998415060
	San Juan City Social Hygiene Clinic	2nd Floor Batis Health Center, F. Manala St. San Juan City	09176678163/ 09277645343
	San Juan City Social Hygiene Clinic	2nd Floor Batis Health Center, F. Manala St. San Juan City	09176678163/ 09277645343
	Taguig Social Hygiene Clinic	TND Village Corner P. Cruz, Tuktukan	(02) 642-1262/ 09267542917
	Valenzuela Social Hygiene Clinic	Valenzuela City Hall, Poblacion II, Malinta, Valenzuela City	(02) 352-6000 loc. 6046

^{*} As per DOH Department Memorandum No. 2018-0400

Other facilities providing outpatient HIV care and treatment

Region	Name of Facility	Address	Contact Information
	Bernardo Social Hygiene Clinic	Ermin Garcia St., Brgy. Pinagkaisahan, Quezon City	09193635919
NCR	Muntinlupa Reproductive Health and Wellness Center	2nd Flr, Putatan Health Center, Ntl. Rd, Putatan, Muntinlupa City	(02) 834-5997
NCK	Klinika Batasan (Sundown Clinic)	#1 IBP Road, Batasan Hills, Quezon City	09366573531/ 09228012958
	Taguig City Drop-in Center	Service Road, Western Bicutan	(02) 642-1262/ 09267542917