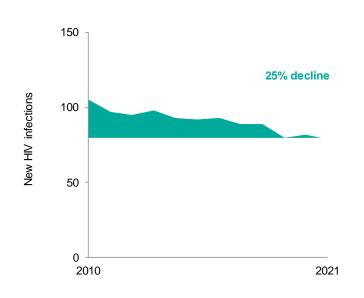


Source: Global AIDS Monitoring 2022 and UNAIDS 2022 HIV Estimates

New HIV infections trend



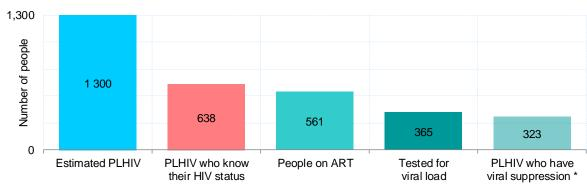
HIV prevalence (%)

TRANSGENDER PEOPLE	National	
	City	
MEN WHO HAVE SEX WITHMEN	National City	
PEOPLE WHO INJECT DRUGS	National	
	City	
FEMALE SEX WORKERS	City	

Source: UNAIDS 2022 HIV Estimates

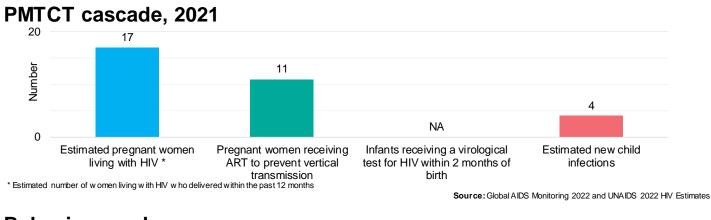
Source: Serological surveys and Global AIDS Monitoring Reporting

Treatment cascade, 2021



 * Number of people on ART w ho received a viral load test in the past year and have viral load of <1000 copies/ml

Source: Global AIDS Monitoring 2022 and UNAIDS 2022 HIV Estimates



Behaviour and response



Source: Global AIDS Response Progress Reporting and Global AIDS Monitoring Reporting

n/a

AIDS spending by service category

AIDS financing 2018

AIDS spending by financing source



Stigma index

Percent of PLHIV respondents who avoided going to a local clinic when needed because of HIV status

