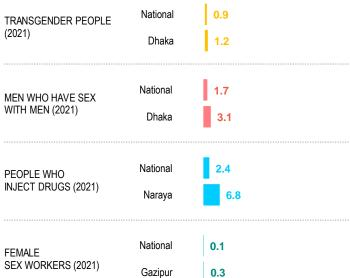


Source: Global AIDS Monitoring 2023 and UNAIDS 2023 HIV Estimates

### **New HIV infections trend**

# 2000 22% increase 1500 1000 2010 2022

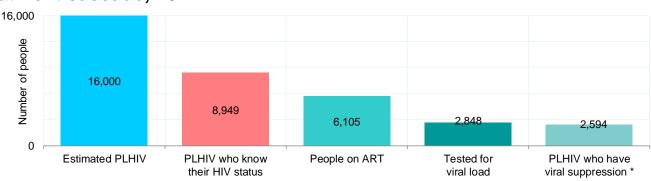
# HIV prevalence (%)



Source: UNAIDS 2023 HIV Estimates

Source: Serological surveys and Global AIDS Monitoring Reporting

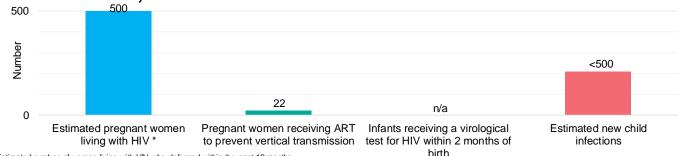
# Treatment cascade, 2022



 $<sup>^{\</sup>star}$  Number of people on ART who received a viral load test in the past year and have viral load of <1000 copies/ml

Source: Global AIDS Monitoring 2023 and UNAIDS 2023 HIV Estimates

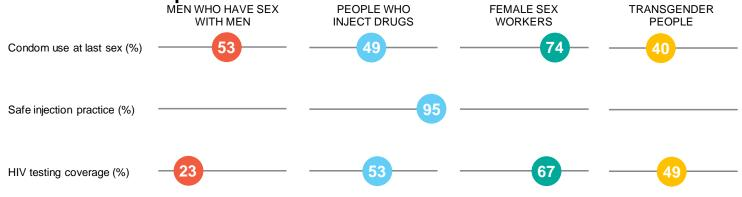
# PMTCT cascade, 2022



<sup>\*</sup> Estimated number of women living with HIV who delivered within the past 12 months

Source: Global AIDS Monitoring 2023 and UNAIDS 2023 HIV Estimates

# Behaviour and response



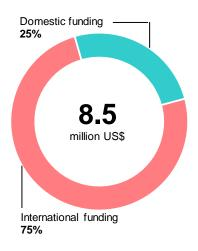
Number of people who received any PrEP product at least once during 2022

206

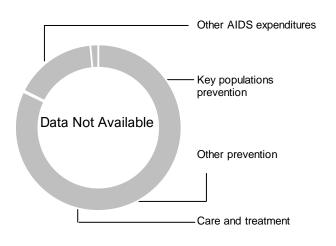
Source: Global AIDS Monitoring Reporting

### AIDS financing, 2022

### AIDS spending by financing source



### AIDS spending by service category



Source: Global AIDS Monitoring Reporting

## Stigma index

Percent of PLHIV respondents who avoided going to a local clinic when needed because of HIV status



### Punitive laws

Criminalization of TG people

Criminalization of sex work

Criminalization of same sex sexual acts

Law allows for possession of a certain limited amount of drugs for personal use

NO INFORMATION AVAILABLE Parental consent for adolescents to access HIV testing Laws or policies restricting the entry, stay and residence of people living with HIV













\* For adolescents <18 yr