AIDS funding landscape in Asia and the Pacific

20th International AIDS Conference Melbourne, Australia

J.V.R. Prasada Rao United Nations Secretary-General's Special Envoy for AIDS in Asia and the Pacific 23 July 2014



Getting to zero

Transition time in the HIV and AIDS response in Asia and the Pacific

- Approaching the target date for the Millennium Development Goals and it is time to look forward to the next 10 years.
 - What is achievable in the context of a shrinking donor pie?
 - How can countries maintain progress and improve efficiency and quality?
 - **&** What are the new goals?



AIDS funding landscape panel

- When : First convened in August 2013 to review progress in the regional fight against HIV in the context of the changing global economy
- Who : Experts and policy leaders
- Chair : UN Secretary-General's Special Envoy for AIDS in Asia and the Pacific
- Goal : To understand policy and funding commitments for national HIV/AIDS responses in the region in order to help guide the next decade's response
- Research team : With support from the World Bank, the panel engaged a team at Kirby Institute, New South Wales University, Australia to conduct background research



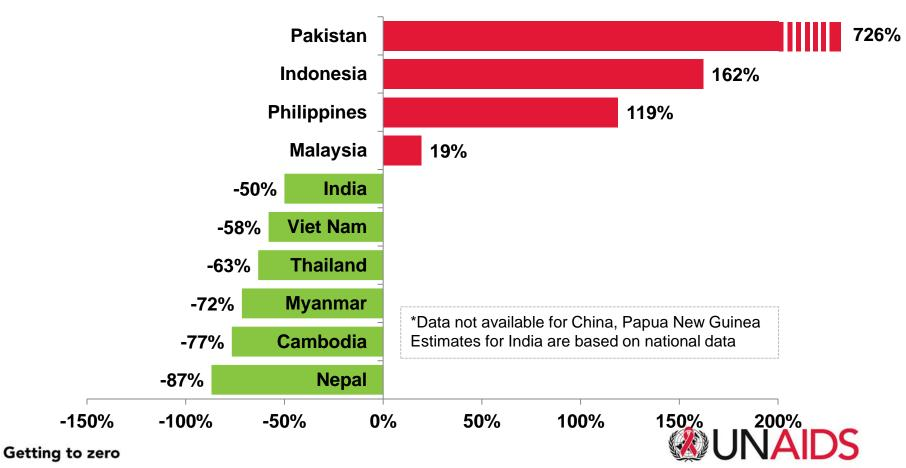
Processes

- Selected countries : Myanmar, Indonesia, Thailand, Papua New Guinea, and Viet Nam
- Discussion areas
 - Assess the national funding landscape for HIV prevention and treatment programs
 - Identify economic, institutional, political and other conditions that are required to effectively and efficiently use financial resources for HIV response
 - Identify challenges and strengths of countries' capacity to effectively and efficiently use financial resources for national response
 - Generating solutions for a) capacity building, b) leveraging additional fiscal resources and/or sustaining adequate funding for national responses to HIV.



Some countries have reduced new infections; in others the epidemic is growing

Percent change in number of new HIV infections in 2001 and 2012 in select countries*



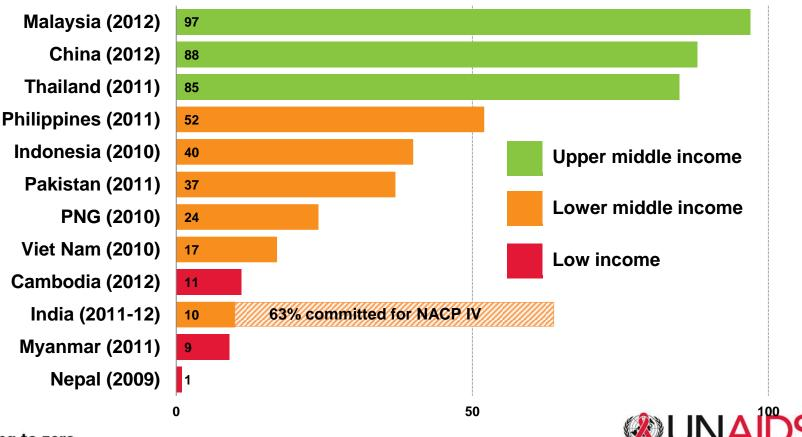
12 countries that account for >90% PLHIV and new infections and high national HIV prevalence in key populations

🞗 = Yes	People living with HIV (2012)	New HIV infections (2012)	National HIV prevalence > 5 % among MSM	National HIV prevalence > 5% among PWID	National HIV prevalence > 5% among FSW
India*	2,100,000	130,000		X	
Indonesia	610,000	76,000	8	X	8
China*	780,000	48,000	X	8	, , , , , , , , , , , , , , , , , , ,
Pakistan	87,000	19,000		X	
Viet Nam	260,000	13,000	8	X	
Thailand	440,000	9,000	8	8	
Malaysia	82,000	7,400	8	8	
Myanmar	200,000	7,100	8	8	8
Philippines	15,000	1,800		8	
Cambodia	76,000	1,400		8	
Nepal	49,000	1,200		8	
Papua New Guinea	25,000	<1000			

* 2011 estimates Prepared by www.aidsdatahub.org based on UNAIDS Estimates 2012; National HIV Sentinel Surveillance Surveys; and Integrated Biological and Behavioural Surveys

Some countries have taken over substantial portions of their HIV/AIDS spending, but many have not – even those with growing economies

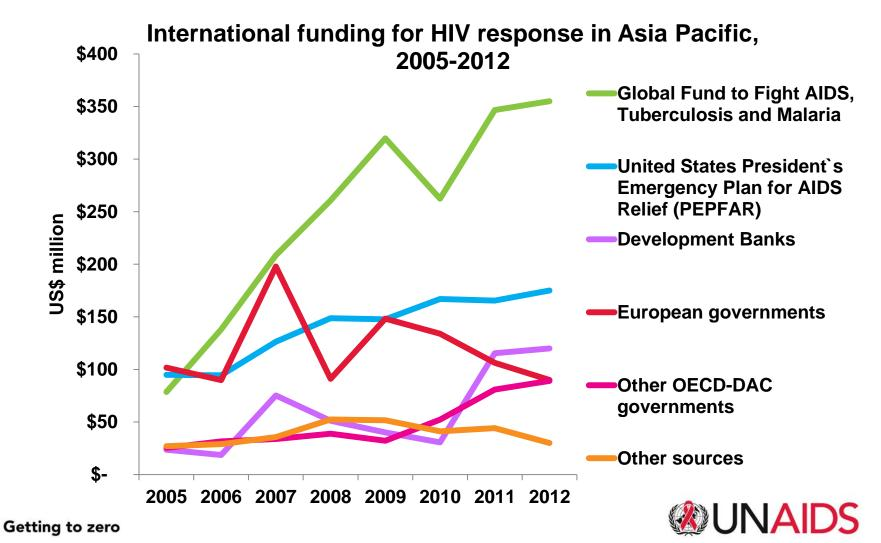
HIV expenditure from domestic public sources, Asia and the Pacific, latest available year, 2009-2012



Getting to zero

Source: Prepared by <u>www.aidsdatahub.org</u> based on www.aidsinfoonline.org, India Global AIDS Response Progress Report 2012, and Kumar, U. A., 'Azad Launches Rs 14,295 Crore Phase IV of NACP', The New Indian Express, 13 February, 2014).

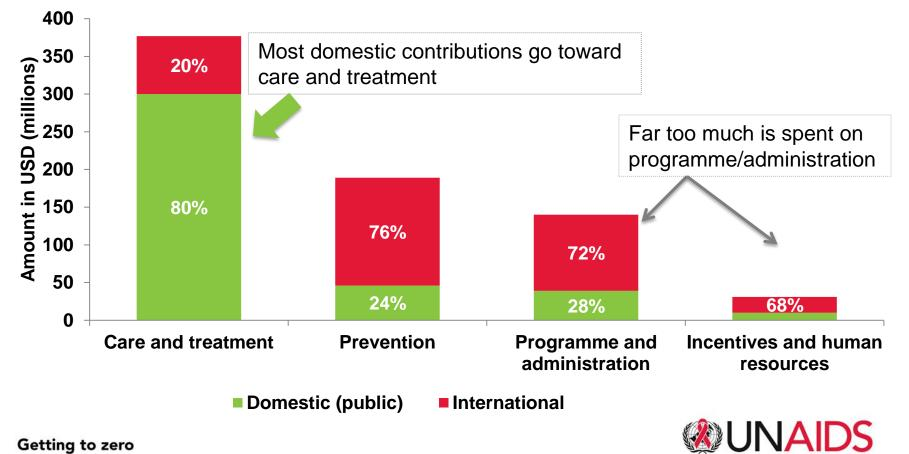
The Global Fund plus PEPFAR are the most important international funders in the region



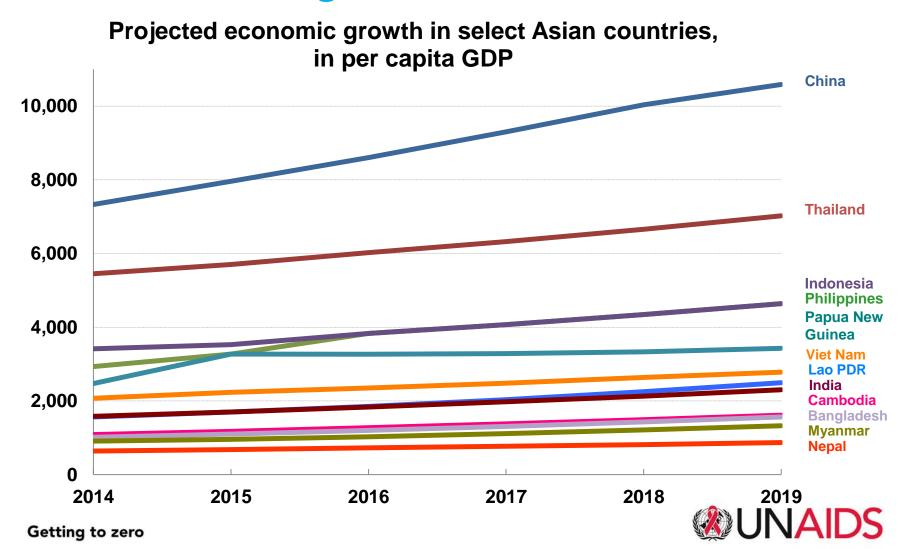
Source: Countries progress reports, OECD CRS, UNAIDS estimates

International donors are contributing most of the prevention costs ; too much is going toward overhead

AIDS spending by category and financing source in Asia and the Pacific, latest available year, 2009-2012

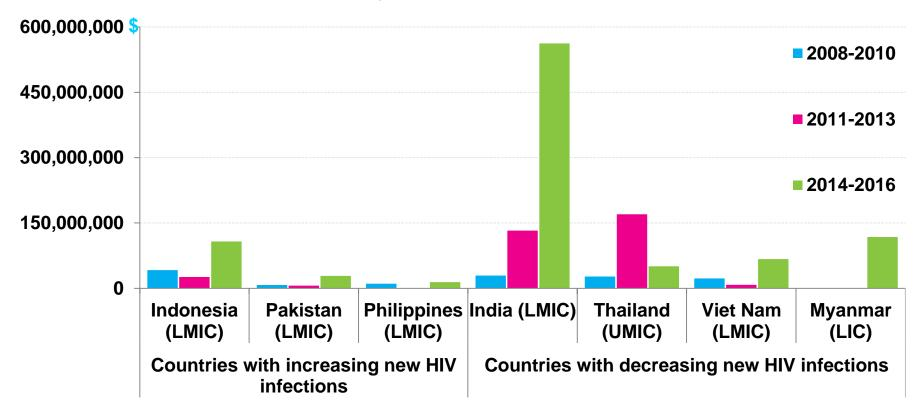


Most Asian countries will soon be middle income; they will need to shift responsibility for HIV financing to domestic sources



The Global Fund provides significant funding to countries in Asia and the Pacific

Global Fund country allocations for HIV/AIDS, select countries

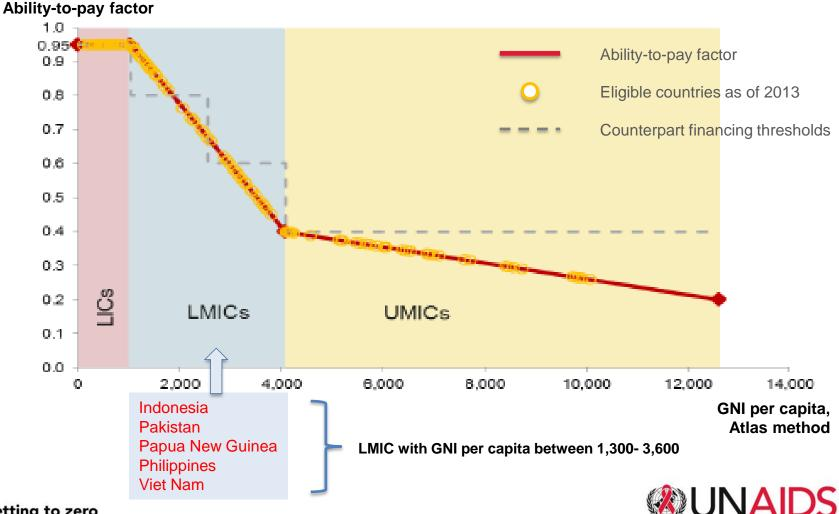




Getting to zero

Source: Prepared by <u>www.aidsdatahub.org</u> based on <u>http://web-api.theglobalfund.org/DataSets/Index/</u> and UNAIDS. (2013). Global Report: UNAIDS Report on the Global AIDS Epidemic 2013.

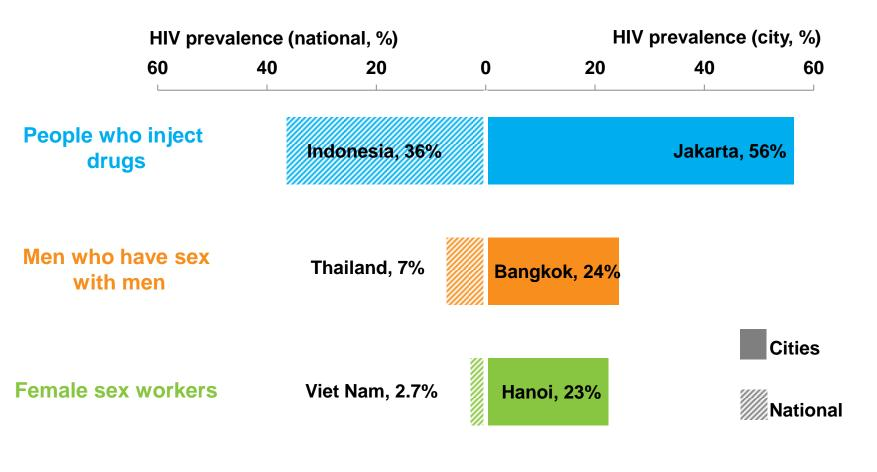
The Global Fund's NFM may take resources out of lower middle income countries that have large populations of poor people who are infected and affected by HIV



Getting to zero

Source: The Global Fund. (March 2014). Overview of the allocation methodology (2014-2016) : The Global Fund's new funding model and World Bank (http://data.worldbank.org/indicator/NY.GNP.PCAP.CD/countries?display=default) accessed July 16, 2014

HIV in Asia and the Pacific region is concentrated among "key populations" especially in urban areas – which is where resources should be spent





Getting to zero

Source: Prepared by www.aidsdatahub.org based on HIV sentinel surveillance reports, integrated biological and behavioral surveillance reports and www.aidsinfoonline.org

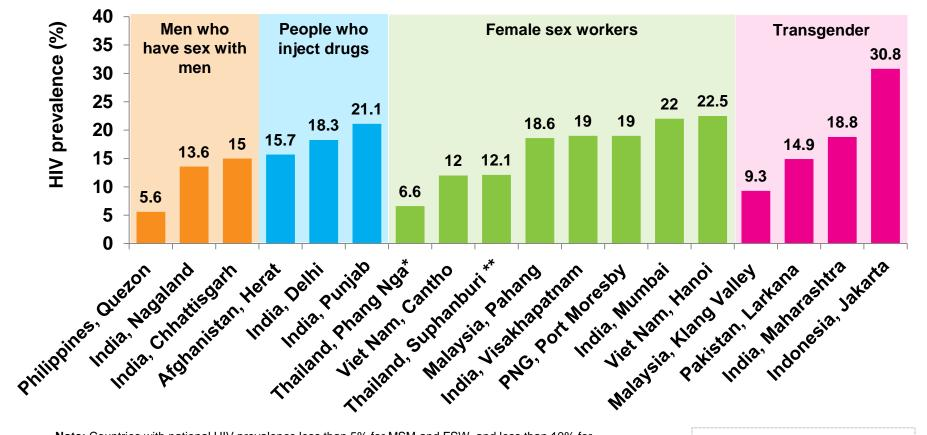
Where the money is spent now?



Getting to zero

National prevalence masks high prevalence geographical areas

HIV prevalence among key populations in geographical areas



Note: Countries with national HIV prevalence less than 5% for MSM and FSW, and less than 10% for PWID are presented here. For TG, any available high prevalence geographical locations are included.



Getting to zero

Source: Prepared by <u>www.aidsdatahub.org</u> based on HIV sentinel surveillance reports and integrated biological and behavioral surveillance reports

Most countries spend far too much on general prevention

General prevention Papua New Guinea (2010) and others Philippines (2011) Afghanistan (2011) Youth Indonesia (2010) Sri Lanka (2010) Prevention Cambodia (2009) mother-to-child Viet Nam (2010) **People who** Lao PDR (2011) inject drugs Nepal (2009) Sex workers and Thailand (2011) their clients Bangladesh (2011) Pakistan (2010) Men who have sex with men Malaysia (2011) Myanmar (2011) 60% 80% 0% 20% 40% 100%

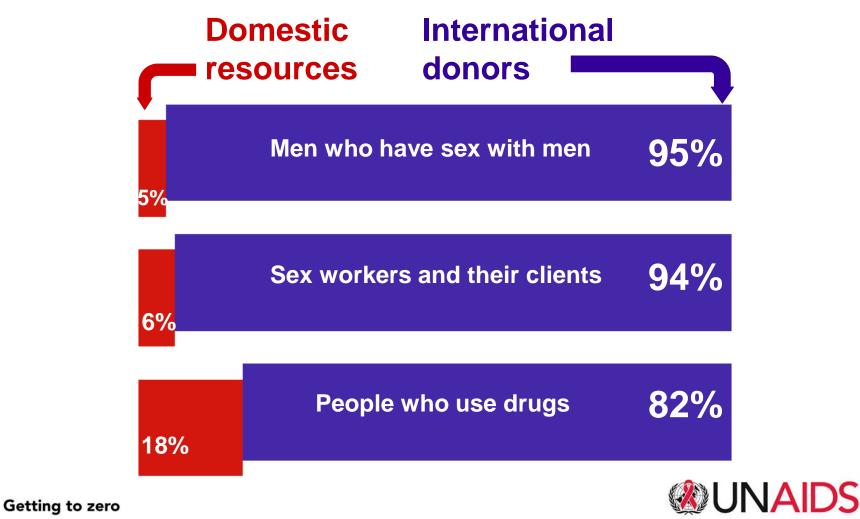
Proportion of prevention spending by category, 2009-2011



Getting to zero

Most of the targeted programs for key populations are funded by external sources

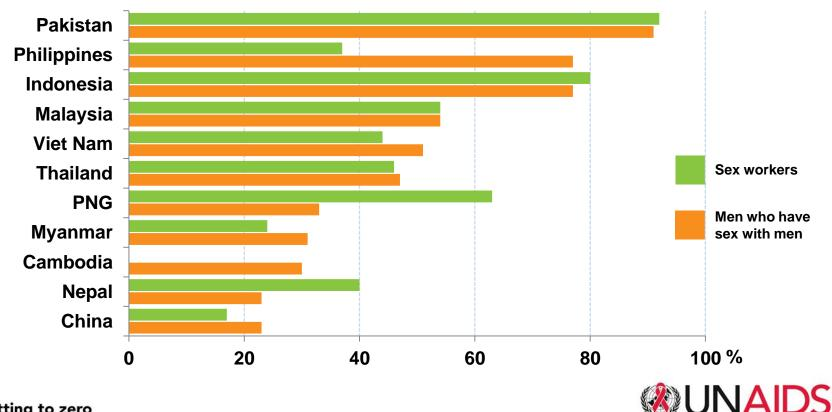
Proportion of funding for programmes targeting key populations by source



Source: www.aidsdatahub.org

In many countries a majority of sex workers and men who have sex with men do not have access to the most basic HIV prevention strategies: HIV testing/counselling and condoms.

Proportion of respondents who replied "no" to either 1) know where to receive an HIV test or 2) received condoms in last 12 months



Getting to zero

Source: Calculation based on www.aidsinfoonline.org

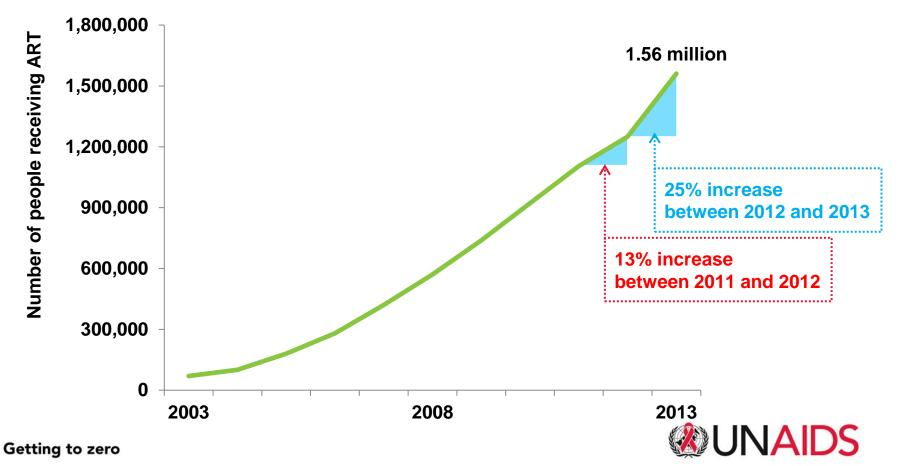
Rising need for treatment- rising need for resources

- New data analysis demonstrates that for every 10% increase in treatment coverage there is a 1% decline in the percent of new infections among people living with HIV
- In 2013, 4.8 million people living with HIV in Asia and the Pacific but only 1.56 million people are on treatment, 33% of all people living with HIV in Asia and the Pacific.



Access to treatment in Asia Pacific region continues to grow: 1.56 million people living with HIV in the region are receiving HIV treatment

People receiving antiretroviral therapy in Asia and the Pacific, 2003-2013



Source: Prepared by <u>www.aidsdatahub.org</u> based on 1)UNAIDS. (2013). Global Report: UNAIDS Report on the Global AIDS Epidemic 2013.; 2) <u>www.aidsinfoonline.org</u>; and 3) UNAIDS.(2014). The Gap Report.

Financial Transition Plans

- To show their path toward self-sufficiency, or in the case of the low-income countries, their path toward increased use of domestic resources, countries could develop 'financial transition plans'.
- Multilateral partners such as UNAIDS and the World Bank could assist countries in developing these transition plans.



Resources must be directed to the communities-where the virus lives

- In order to successfully combat HIV, resources must be directed to the communities – not the countries – where the virus lives, no matter whether it lives in a middle income, lower middle-income, or low-income country
- It may be time for the Global Fund to consider eligibility rules that ensure key populations are not left behind and that community based prevention programmes continue to get assured funding



Making human rights work for the AIDS response

- Countries must commit to ushering in a more friendly legal environment for key populations at higher risk to protect their right to health and well being
- Critical funding for HIV-related legal and human rights remains insufficient. A UNAIDS survey in 2014 showed that
 - 59% of the civil society organizations implementing human rights programmes are reporting decreases in funding
 - Nearly 70% of the organizations are not accessing domestic funding for their activities



Although there is evidence of progress, majority of countries in the region have laws that drive key populations underground

- **37** criminalize some aspect of sex work
- 11 compulsory detention centres for people who use drugs
- 15 provide for the death penalty for drug-related offences
- **19** criminalize same-sex relations



Funding gap

Regional resource need = US\$3.5 billion annually

to reduce new infections and death to attain virtual elimination of MTCT to reduce disease burden among key populations

Resources available = US \$ 2.1 billion annually

Resource gap = US \$ 1.4 billion annually



Getting to zero

Source: Prepared by <u>www.aidsdatahub.org</u> based on 1)UNAIDS. (2013). HIV in Asia and the Pacific 2013; Estimate based on the Panel's review of the Kirby Institute 2014 report: "AIDS Funding Landscape in Asia and the Pacific" (unpublished)

Conclusion:

Asia can substantially reduce (90%) new HIV infections and deaths and save significant resources if smarter investments are made and new commitments start now.



THANK YOU



Getting to zero