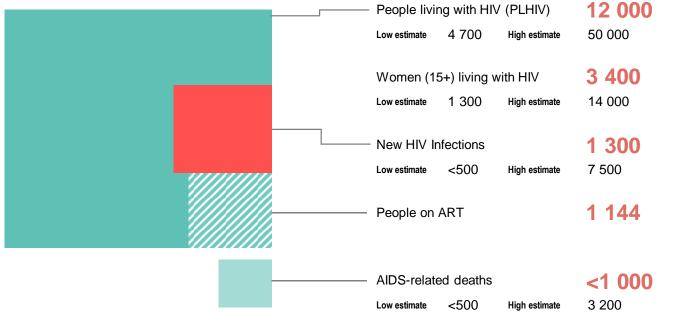
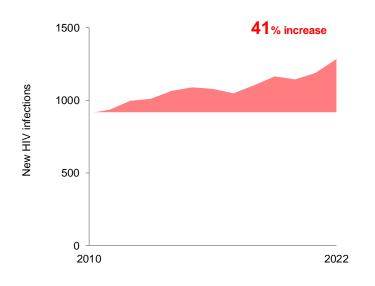
# AFGHANISTAN



Source: Global AIDS Monitoring 2023 and UNAIDS 2023 HIV Estimates

#### **New HIV infections trend**



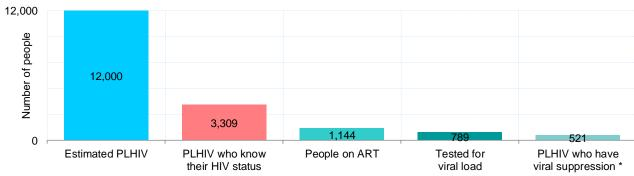
# HIV prevalence (%)

TRANSGENDER PEOPLE	National City	
MEN WHO HAVE SEX	National	0.5
WITH MEN (2012)	Kabul	0.5
PEOPLE WHO INJECT DRUGS (2012)	National Herat	4.4
FEMALE	National	0.3
SEX WORKERS (2012)	Herat	0.9

Source: UNAIDS 2023 HIV Estimates

Source: Serological surveys and Global AIDS Monitoring Reporting

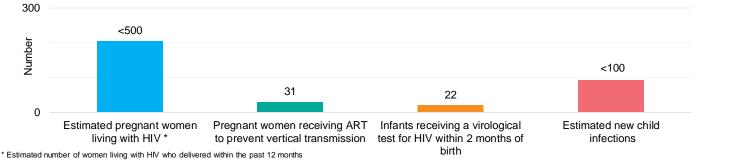
#### Treatment cascade, 2022



 $^{\ast}$  Number of people on ART who received a viral load test in the past year and have viral load of <1000 copies/ml

Source: Global AIDS Monitoring 2023 and UNAIDS 2023 HIV Estimates

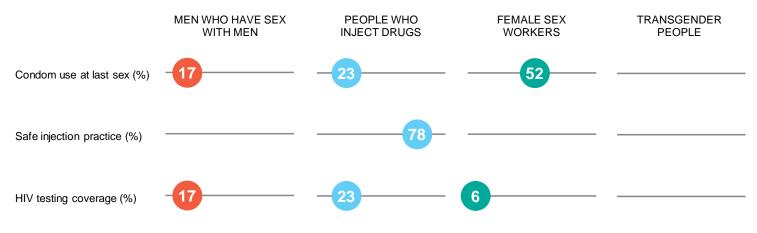
## PMTCT cascade, 2022



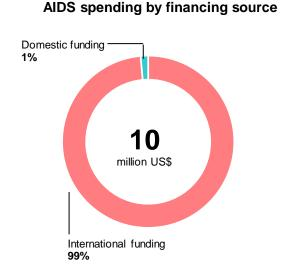
Source: Global AIDS Monitoring 2023 and UNAIDS 2023 HIV Estimates

Source: Global AIDS Monitoring Reporting

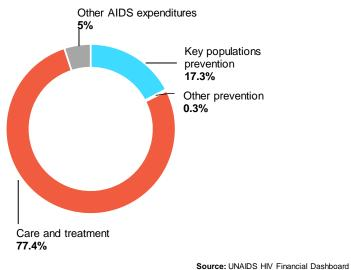
### Behaviour and response



AIDS financing, 2018



#### AIDS spending by service category



n/a

#### **Stigma index**

Percent of PLHIV respondents who avoided going to a local clinic when needed because of HIV status

## **Punitive laws**

